Protocol

Longitudinal Cohort Study of Gender Affirmation and HIV-Related Health in Transgender and Gender Diverse Adults: The LEGACY Project Protocol

Sari L Reisner^{1,2}, ScD; Madeline B Deutsch³, MD, MPH; Kenneth H Mayer^{2,4,5,6}, MD; Jennifer Potter^{2,5,6}, MD; Alex Gonzalez^{2,5,6}, MD; Alex S Keuroghlian^{2,5,7}, MD, MPH; Jaclyn MW Hughto^{8,9}, MPH, PhD; Juwan Campbell⁵, MA; Andrew Asquith⁵, BA; Dana J Pardee⁵, BS; David R Pletta⁵, MPH; Asa Radix¹⁰, PhD, MD

⁷Massachusetts General Hospital, Boston, MA, United States

⁹Center for Health Promotion and Health Equity, Brown University, Providence, RI, United States

¹⁰Callen-Lorde Community Health Center, New York, NY, United States

Corresponding Author:

Sari L Reisner, ScD Division of Endocrinology, Diabetes and Hypertension Brigham and Women's Hospital 221 Longwood Ave Boston, MA, 02115 United States Phone: 1 (617) 732 5666 Email: <u>sreisner@bwh.harvard.edu</u>

Abstract

Background: Transgender and gender diverse (TGD) adults in the United States experience health disparities, especially in HIV infection. Medical gender affirmation (eg, hormone therapy and gender-affirming surgeries) is known to be medically necessary and to improve some health conditions. To our knowledge, however, no studies have assessed the effects of gender-affirming medical care on HIV-related outcomes.

Objective: This study aims to evaluate the effects of medical gender affirmation on HIV-related outcomes among TGD primary care patients. Secondary objectives include characterizing mental health, quality of life, and unmet medical gender affirmation needs.

Methods: LEGACY is a longitudinal, multisite, clinic-based cohort of adult TGD primary care patients from two federally qualified community health centers in the United States: Fenway Health in Boston, and Callen-Lorde Community Health Center in New York. Eligible adult TGD patients contribute electronic health record data to the LEGACY research data warehouse (RDW). Patients are also offered the option to participate in patient-reported surveys for 1 year of follow-up (baseline, 6-month, and 12-month assessments) with optional HIV and sexually transmitted infection (STI) testing. Biobehavioral data from the RDW, surveys, and biospecimen collection are linked. HIV-related clinical outcomes include pre-exposure prophylaxis uptake (patients without HIV), viral suppression (patients with HIV), and anogenital STI diagnoses (all patients). Medical gender affirmation includes hormones, surgeries, and nonhormonal and nonsurgical interventions (eg, voice therapy).

Results: The contract began in April 2018. The cohort design was informed by focus groups with TGD patients (n=28) conducted between August-October 2018 and in collaboration with a community advisory board, scientific advisory board, and site-specific research support coalitions. Prospective cohort enrollment began in February 2019, with enrollment expected to continue through August 2020. As of April 2020, 7821 patients are enrolled in the LEGACY RDW and 1756 have completed a baseline survey.

¹Division of Endocrinology, Diabetes and Hypertension, Brigham and Women's Hospital, Boston, MA, United States

²Harvard Medical School, Boston, MA, United States

³University of California San Francisco, San Francisco, CA, United States

⁴Harvard TH Chan School of Public Health, Boston, MA, United States

⁵The Fenway Institute, Boston, MA, United States

⁶Beth Israel Deaconess Medical Center, Boston, MA, United States

⁸Brown University School of Public Health, Providence, RI, United States

Participants have a median age of 29 years (IQR 11; range 18-82). More than one-third (39.7%) are racial or ethnic minorities (1070/7821, 13.68% Black; 475/7821, 6.07% multiracial; 439/7821, 5.61% Asian or Pacific Islander; 1120/7821, 14.32% other or missing) and 14.73% (1152/7821) are Hispanic or Latinx. By gender identity, participants identify as 33.79% (2643/7821) male, 37.07% (2900/7821) female, 21.74% (1700/7821) nonbinary, and 7.39% (578/7821) are unsure or have missing data. Approximately half (52.0%) of the cohort was assigned female sex at birth, and 5.4% (421/7821) are living with HIV infection.

Conclusions: LEGACY is an unprecedented opportunity to evaluate the impact of medical gender affirmation on HIV-related health. The study uses a comprehensive research methodology linking TGD patient biobehavioral longitudinal data from multiple sources. Patient-centeredness and scientific rigor are assured through the ongoing engagement of TGD communities, clinicians, scientists, and site clinical staff undergirded by epidemiological methodology. Findings will inform evidence-based clinical care for TGD patients, including optimal interventions to improve HIV-related outcomes.

International Registered Report Identifier (IRRID): DERR1-10.2196/24198

(JMIR Res Protoc 2021;10(3):e24198) doi: 10.2196/24198

KEYWORDS

cohort studies; transgender persons

Introduction

Background

In the United States, transgender and gender diverse (TGD) adults experience disparities in HIV-related outcomes, particularly TGD women who have an estimated 21.7% laboratory-confirmed HIV prevalence (meta-analysis), a 34.2-fold increased odds relative to the US general population [1]. Black and Latinx TGD people are particularly hard-hit by the HIV epidemic [2,3]. TGD men are also at risk for HIV acquisition and transmission, particularly TGD men who are gay, bisexual, or have sex with other men [2,4-7]. Data are lacking about the HIV epidemic in nonbinary TGD people [3,4]. TGD people are a priority population for HIV biobehavioral prevention and care efforts [8]. HIV testing is vital in identifying new HIV infections and linking TGD individuals to antiretroviral treatment [8]. Pre-exposure prophylaxis (PrEP) has shown efficacy in reducing HIV incidence in TGD people without HIV, offering options for clinically delivered prevention interventions [9]. There is substantial variability in viral suppression rates among TGD people with HIV (eg, 50%-81%) [10-12]. For TGD individuals living with HIV, viral suppression is an important clinical outcome to reduce morbidity and mortality. It is also key to public health strategies such as U=U (undetectable=untransmittable) aimed at curbing onward transmission of HIV to sexual partners [8]. Multiple individual (eg, demographic), interpersonal (eg, violence), and structural (eg, stigma) factors increase HIV acquisition or transmission risks in TGD people, manifested by decreased rates of PrEP uptake [13] and viral suppression [4,10]. These risk factors are driven by and associated with barriers limiting access to gender-affirming HIV prevention, care, and health services [14-16].

TGD-related HIV disparities are situated alongside adverse mental health conditions (eg, depression, anxiety, and posttraumatic stress disorder), poor psychological functioning, and low health-related quality of life [16-23]. For example, the rates of suicidality among TGD people are devastatingly high, as evidenced by a US national survey of more than 27,000 TGD adults, which found that 40% reported one or more suicide attempts in their lifetime [24]. Behavioral health conditions

https://www.researchprotocols.org/2021/3/e24198

adversely affect HIV prevention and care outcomes in TGD people [4,16]. In a 3-year prospective study of TGD women in New York, depressive distress predicted incident HIV or sexually transmitted infection (STI) [25]. In young TGD women living with HIV, those meeting the clinical criteria for depression had an increased probability of having a detectable viral load than those without depression [26]. Histories of psychosocial distress in TGD men are associated with self-reported STI diagnoses, a higher number of sexual partners, and condomless anal or vaginal sex [27,28]. Addressing TGD people's mental health needs and improving psychological functioning are vital components of HIV prevention and treatment interventions [16,29].

Medical gender affirmation therapies—hormones and surgical interventions-are medically necessary treatments shown to improve psychological functioning and quality of life for TGD adults [17,30-37]. It is unknown whether these interventions improve HIV-related outcomes over time in adult TGD patients with diverse gender identities [38]. This is because studies providing the best evidence of medical gender affirmation's clinical effectiveness do not examine outcomes along the HIV prevention continuum (eg, PrEP uptake and adherence) and the HIV care continuum (eg, viral suppression). Integrating medical gender affirmation with HIV prevention and care services may improve HIV-related outcomes for TGD people [29]. Clinical data on barriers and facilitators of medical gender affirmation and unmet needs of TGD people are also lacking. Studies characterizing medical gender affirmation in TGD people by age, race, ethnicity, gender identity, and HIV serostatus are lacking but are paramount to guide health care services and provide patient-centered clinical care [39]. This study will fill these gaps in evidence.

Objectives

The specific aims of this study are to (1) evaluate whether medical gender affirmation improves HIV prevention and care outcomes over 12 months of follow-up, accounting for individual, interpersonal, and structural factors; (2) examine whether medical gender affirmation predicts 12-month prospective improvements in psychological functioning and health-related quality of life (HRQL) in TGD patients initiating

XSL•FO RenderX

Rationale

Lack of requisite knowledge concerning medical gender affirmation and HIV prevention and care outcomes impede the design, implementation, evaluation, and funding of health care and service delivery models that may reduce HIV disparities for TGD people. Patient-centered care must address and foreground those health issues important to TGD patients. Medical gender affirmation, such as access to and initiation of hormones, is a critical health concern for many TGD patients [40,41]. The delivery of medical gender affirmation in primary care may promote engagement with HIV prevention and care services for TGD people and improve psychological functioning and quality of life. Knowledge obtained from this first-of-its-kind study will inform the delivery of health care responsive to the specific concerns of TGD communities and lead to informed HIV-response efforts for TGD patients, a vulnerable health disparities population for whom clinical effectiveness research is urgently needed. This project will have a national impact on delivering medical gender affirmation in primary care and on intervention models to address HIV and related health disparities for TGD patients.

Methods

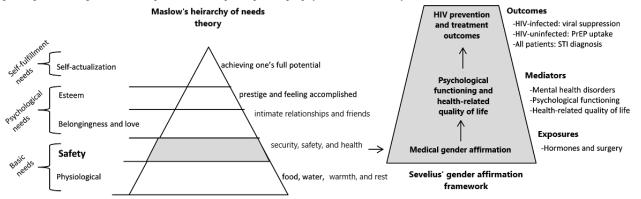
Overview

The LEGACY study is being conducted at The Fenway Institute at Fenway Health in Boston, Massachusetts, and Callen-Lorde Community Health Center in New York, New York, 2 federally qualified community health centers with long histories of providing culturally responsive and affirming health care for sexual and gender minority people, including TGD adults [42]. Fenway Health and Callen-Lorde were selected as sites because each has a large medical panel of unduplicated adult TGD patients. The Brigham and Women's Hospital is the prime administrative site. All study procedures are approved by the Fenway Health Institutional Review Board (IRB; FWA00000145), which provides single IRB review for this study. All study data are managed by the Fenway Health data informatics team (NCT03595956).

Conceptual Framework: A Biopsychosocial Model of Gender Affirmation and Hierarchy of Needs

This study applies a biopsychosocial model wherein biological, psychological, and social factors are expected to shape health outcomes [43,44]. Within this model, we draw on 2 conceptual frameworks (Figure 1). First, the Model of Gender Affirmation by Sevelius [45] conceptualizes that being affirmed in one's gender influences psychological functioning and health behaviors (eg, HIV risk behaviors) for TGD people. A high need for gender affirmation and low access to gender affirmation are theorized to fuel poor HIV-related outcomes. Within a biopsychosocial model, it is also possible that hormonal and other system changes accompanying medical gender affirmation exert biological or clinical influences on psychosocial functioning. Second, the hierarchy of needs theory by Maslow [46,47] describes the pattern of motivations that humans generally move through to meet their needs. The theory suggests that at any given time, a certain need dominates. The most basic needs (ie, security, safety, and health) must be met before the individual will strongly desire (or focus motivation on) the higher-level needs (ie, belongingness and love, esteem, and self-actualization). Integrating the gender affirmation and hierarchy of needs frameworks, gender affirmation-social, psychological, medical, and legal [48]-takes precedence in the hierarchy of needs for TGD people, given that it pertains to security, safety, and health. Medical gender affirmation, for those TGD people who seek it, is a *dominating* health need that, once met, facilitates TGD patients' abilities to address other health issues, such as HIV prevention and treatment. In this study, medical gender affirmation (exposure) is the hypothesized driving factor in improving TGD patients' psychological functioning and HRQL (mediators), thereby increasing TGD individuals' capacity to become engaged in HIV prevention and care (outcomes).

Figure 1. LEGACY cohort: the biopsychosocial model of gender affirmation and the hierarchy of needs in HIV prevention and treatment outcomes among transgender and gender diverse patients. PrEP: pre-exposure prophylaxis; STI: sexually transmitted infection.



Formative Research: Patient Focus Groups

Formative in-person focus groups were conducted with TGD patients to inform the assembly of and data capture for the cohort. In total, 2 focus groups were conducted at Fenway Health and 2 were conducted at Callen-Lorde. Each group was facilitated by 2 TGD staff members using a semistructured interview guide to gather input on study activities and procedures. A total of 28 people participated in the focus groups. Focus groups were transcribed verbatim, and transcripts were thematically coded by 2 independent analysts using a constant comparative method [49].

Community and Scientific Advisory Boards

A community advisory board (CAB) and a scientific advisory board (SAB) are actively engaged with the research team and provide input on all aspects of the study, including feasibility and acceptability of study procedures. The CAB comprises 7 individuals who identify as TGD or nonbinary people and who advise on keeping the study procedures community centered. The SAB comprises 7 individuals who are researchers and/or medical providers with expertise in transgender health and research methodologies. Each board meets at least twice per year to monitor study progress, troubleshoot challenges, and ensure the achievement of study aims. The SAB also acts as the data safety monitoring board for the study. Members are compensated for their time.

Research Support Coalitions

At each study site, staff engagement is ensured through a research support coalition (RSC). The RSC is in place to represent the voice of staff from within partnering organizations. The RSC is separate from the CAB and SAB so that organizational personnel have the space to bring a staff perspective to project implementation, including feedback on proposed and implemented study activities. The RSC comprises 4 to 6 professional staff members from each partnering site. It includes administrators, clinicians, nurses, HIV prevention staff, and other support staff (eg, peer health navigators and case managers).

Study Design

This longitudinal study comprised a multisite clinic-based cohort of adult TGD patients from Fenway Health and Callen-Lorde. Eligibility criteria for the LEGACY cohort was as follows: (1) aged 18 years or older (verified in the electronic health record [EHR]), (2) having a gender identity different from their sex assigned at birth (verified via a two-step method cross-categorizing natal sex and gender identity reported on patient registration and/or ICD-10 code of F64.0-9) [50,51], (3) being a current or new primary care patient at Fenway Health or Callen-Lorde (defined as those who had a medical visit within the past 12 months), and (4) having a signed patient consent form on file and no research exclusion documented in their patient chart. Patients' biobehavioral data were collected from multiple sources (Table 1).



 Table 1. LEGACY cohort: data sources.

Biobehavioral data collected	Patient	EHR ^a	Biomarke
Primary outcomes: HIVPC ^b and HIVCC ^c			
HIV-infected patients: viral suppression	d	$+^{e}$	$igodot^{\mathrm{f}}$
HIV-uninfected patients: PrEP ^g uptake	_	+	•
All patients: STI ^h diagnosis (chlamydia and gonorrhea)	X ⁱ	+	•
Exploratory outcome: HIVPC and HIVCC			
HIV-uninfected patients: HIV incidence	_	+	•
Descriptive variables: HIVPC and HIVCC			
HIV-infected patients			
Initiation of ART ^j and adherence to ART	Х	+	_
Retention in care	_	+	_
CD4 count	_	+	•
History of opportunistic infections	_	+	_
HIV-uninfected patients			
PrEP indication	Х	+	_
PrEP adherence	Х	+	_
All patients			
HIV transmission risk behaviors	Х	+	
Exposures: medical gender affirmation			
Primary objective exposure			
Hormones and surgery	Х	+	—
Subjective exposure			
Patient satisfaction	Х	—	—
Descriptive variables			
Hormones: regimens and experiences	Х	+	•
Surgery types and experiences	Х	+	—
Street hormones and silicone use	Х	+	—
Anatomy inventory	—	+	—
Mediators: mental health disorders, psychological distress, and quality of life			
Mental health and psychiatric diagnoses	Х	+	—
Psychological distress	Х	+	_
Health-related quality of life	Х	—	—
Covariates and confounders: individual, interpersonal, and structural			
Individual	37		
Demographics and TGD ^k history	Х	+	
Mental health care and medication utilization	Х	+	•
Substance use behavior or disorder	Х	+	—
Interpersonal			
Transgender integration or adaptation	Х	—	—
Violence victimization	X	+	—
Gender of sexual partners	Х	+	

Structural

XSL•FO RenderX

https://www.researchprotocols.org/2021/3/e24198

Biobehavioral data collected	Patient	EHR ^a	Biomarker
Sex work, housing, and incarceration or jail	X	+	_
Stigma and discrimination	Х	—	—

^aEHR: electronic health record.

^bHIVPC: HIV prevention continuum.

^cHIVCC: HIV care continuum.

^dData not collected from that source.

^eElectronic health record data every 3 months.

^fBiomarker or laboratory data. ^gPrEP: pre-exposure prophylaxis.

^hSTI: sexually transmitted infection.

ⁱPatient self-reported survey every 6 months.

^jART: antiretroviral therapy.

^kTGD: transgender and gender diverse.

Study Recruitment and Cohort Enrollment Procedures

The IRB granted a waiver of written consent to allow automatic enrollment of all existing and new TGD adult patients at Fenway Health and Callen-Lorde, who meet the study's eligibility criteria, into the LEGACY research data warehouse (RDW). Deidentified EHRs data (eg, provider-documented diagnoses, biomarker and laboratory data, and pharmacy records) and computerized self-administered patient-reported outcomes (PRO) captured as part of routine care (eg, screening for smoking, depression, and violence) are extracted from the EHR every 6 months. All patients identified as eligible and enrolled in the LEGACY RDW are approached, either in-person at clinic sites with provider permission or via secure email, and asked to complete an additional LEGACY survey at 3 time points over 12 months (baseline, 6 months, and 12 months) and complete optional HIV and STI testing as part of their routine patient care. For HIV and STI testing, a trained phlebotomist at a partner's lab collected blood for HIV-1/2 antigen and antibodies (fourth generation; >99.7% sensitivity and 100% specificity) and for syphilis (rapid plasma reagin and treponema pallidium particle agglutination confirmatory) testing. Urine, vaginal, and anorectal swabs will be provider- or self-collected (depending on participant preference) to test for Neisseria gonorrhoeae and Chlamydia trachomatis via the APTIMA COMBO 2 Assay (Gen-Probe; >95.2% sensitivity and >96.8% specificity). Participants must be able to read and understand English or Spanish and be willing and able to provide informed consent to participate in the additional survey. Initial eligibility is assessed via the EHR; patients are asked to verify their eligibility before consenting to the survey.

The electronic informed consent form (eICF) for the survey is programmed into REDCap (Research Electronic Data Capture) and is the second form of the electronic survey, preceded only by an eligibility confirmation form. The eICF describes and addresses all study procedures, including confidentiality and privacy, information about potential risks, discomforts and benefits of participation, and information regarding members of the research team to contact for further questions. It also states that participation is voluntary, that participants may decide not to take part or withdraw from the study at any time without penalty or loss of any benefits to which they might otherwise be entitled, and that study participation is in no way related to being able to access or continue receiving care or services at Fenway Health or Callen-Lorde. Participants are provided with contact information for study staff and are encouraged to call or speak with a staff member if they have any questions before consenting. If a participant agrees to join the study voluntarily, they are asked to consent to the following by checking the applicable boxes: (1) the survey, (2) optional HIV testing, and (3) optional STI testing. Participants who do not consent to optional HIV and/or STI testing are still provided the option to complete the survey.

Staff at both sites aim for patients' consent to LEGACY RDW for survey administration while they are onsite for medical visits. Patients who are not reached this way and are instead contacted via secure email receive a message with information regarding the study and a unique survey link to a screener and consent form. Only eligible patients who provide informed consent are redirected to the survey questions. Survey links expire 14 days after a patient's consent to participate during a medical visit. For patients who provide consent via their web-based unique survey link, the survey link expires 14 days after the secure email was sent. Patients are given the option to begin surveys at their medical visits and continue them remotely on the web should they be unable to complete the survey during their visit; however, surveys must be completed before their 2-week expiration date. If a survey is incomplete, survey progress is saved automatically during a patient's visit, and a unique survey link is emailed to them to bring them to the last saved point in their survey. In addition, patients have the option of saving their progress on all remote surveys and continuing where they left off at their convenience; however, all surveys must be completed before their 2-week expiration date.

Patients enrolled in the LEGACY RDW or who complete the additional brief surveys integrated with routine patient care are not individually compensated. Patients who complete the surveys have the option to be entered into a raffle to win an Amazon gift card. At the end of the survey, patients are asked to indicate if they consent to be contacted either via the phone number or email (or both) listed on their patient record for the raffle. At each site, 2 winners are selected per month per

XSL•FO RenderX

assessment point. For example, of those who complete a baseline survey in the month of February, 2 are randomly selected from each site for a gift card. As surveys are completed, they are assigned a consecutive number in REDCap; a web-based random number generator is used to randomly select a number from the list of completed surveys within the specified month for the raffle. The winner is contacted via their preferred method and given 1 week to respond and/or claim their gift card.

Patient Self-Reported Outcome Measures

The PRO measures in the LEGACY surveys are aligned with the study aims. Wherever possible, validated self-report measures from previous TGD research are asked to ensure cultural appropriacy and comparability across studies. Measures have been drawn from probability and nonprobability sample studies, including the US Transgender Population Health Survey [52], National Transgender Discrimination Survey [53], the 2015 US Transgender Survey [24], LITE Cohort [54], Project LifeSkills [55], Project VOICE [20,56], and TransMasculine Sexual Health Study [57].

Sociodemographic factors such as age, gender identity, sex assigned at birth, sexual orientation, racial or ethnic identity, employment, education, and income are queried. Sexual health measures include STI screening history and diagnoses [57], HIV testing history [58], HIV care cascade engagement for patients with HIV (antiretroviral therapy initiation and adherence using the Visual Analogue Scale) [59], HIV prevention cascade engagement for patients without HIV (PrEP indication, awareness, uptake, adherence, persistence, and side effects) [54], HIV transmission risk behaviors, and sexual partnerships including condomless sex and gender of sexual partners [60]. Medical gender affirmation assessment includes hormone use (age of initiation and access, regimens, side effects and experiences, and patient satisfaction), surgical procedures (current uptake, future desires for procedures, experiences and medical complications, and patient satisfaction), and medical gender affirmation outside of medical contexts (street hormones and silicone use).

Assessment of psychological factors includes suicidality and experiences of hospitalization for mental health [61], psychological distress by the validated Patient Health Questionnaire-4 [62] and Kessler-6 [63], gender dysphoria by brief screening measure designed to maximize а patient-centeredness [64], HRQL by the EQ-5D-5L [65], substance use and misuse by the Alcohol Use Disorders Identification Test-Concise [66] and the Drug Abuse Screening Test-10 [67], transgender integration or adaptation [68], violence victimization in childhood and adulthood [20], and stigma and discrimination by a modified version of the Everyday Discrimination Scale [69]. Structural vulnerabilities such as sex work, housing, and jail and incarceration experiences and barriers to legal gender affirmation (eg, changing name and gender marker on identification) were also measured [52,54].

Optional HIV and STI Testing

Biological specimens are collected for HIV and/or bacterial STI testing from relevant anatomical sites of participants who have clinical indications, as determined by their medical provider.

https://www.researchprotocols.org/2021/3/e24198

Participants for whom HIV and/or STI testing are not clinically indicated but who request and consent to the optional additional cohort testing have a flag added to their patient chart by research staff, alerting the provider to order these tests. All specimens are sent to the clinics' site labs for analysis, per medical department procedures. Participants complete these tests in concert with their routine lab work. Test results are extracted from their patient chart.

Study Retention

We expect to retain approximately 85% of those who consent to additional procedures (electronic survey and HIV or STI testing) across 12 months of follow-up. Data informatics personnel and research assistants at each site work collaboratively to track cohort participants and contact participants when it is time to take their follow-up surveys. Study activities are synced with routine clinical care as much as possible to minimize participant burden. Study retention and participant engagement activities are ongoing. Participants can opt-in to receive study updates in the form of a newsletter. Study updates occur via email approximately 3 times over 12 months. The email contains general updates about the study (eg, how many have enrolled to date, fun facts about the cohort, and other study milestones) and infographics with deidentified preliminary demographic and other data. The email is not sent to those who have declined to receive study updates. The purpose of the newsletter is to provide progress updates to participants and promote participant engagement, including evoking feelings of being part of and actively contributing to the project and the study team at each site. The newsletter emails are sent via a health insurance portability and accountability act (HIPAA)-compliant mass-messaging platform.

LEGACY RDW Procedures

The LEGACY RDW is a HIPAA limited data set. The HIPAA limited data set may contain extensive clinical information on study participants but limits patient identifiers and other unique characteristics to preclude the possibility that the patient could be identified using data transmitted to the RDW.

Quality Assurance

The LEGACY RDW employs various data resources to aid in the quality, maintenance, and security of patient data. Data resources are maintained, regularly monitored, evaluated, and updated. For survey data, quality assurance (QA) begins in the recruitment process. Recruitment scripts screen health record data to determine prospective patients' eligibility before outreach. Research assistants review the outputs for these scripts and report any suspected ineligible patients so that necessary updates may be applied. Patients deemed eligible by the recruitment scripts are then offered a screener where they self-report eligibility criteria before the consent process. The survey uses restricted input options and pathing logic to promote data accuracy and completeness. In some cases, key survey data points are crosstabulated and reviewed for any erroneous response patterns not identified by the survey's built-in QA tools. QA for the LEGACY RDW includes running scripts across data tables to check for errors, such as duplicated rows and orphaned records. The LEGACY RDW relies on the QA

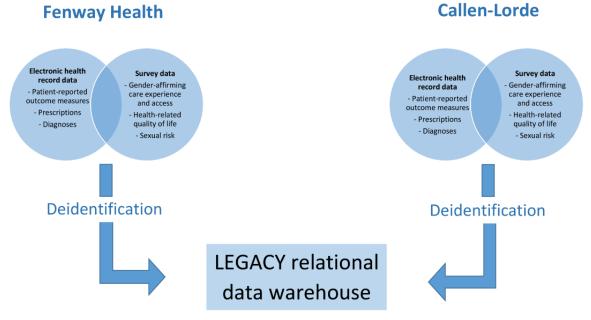
processes managed by the native EHR systems for measures of completeness and accuracy. Staff at both sites regularly maintain extraction, transformation, and loading scripts to ensure they are congruent with the most recent version of their native EHR systems.

Data Sources

The LEGACY RDW integrates outpatient, health center, and patient self-reported survey data for TGD patients into a single data management system (Figure 2). The comprehensive EHR systems at Fenway Health (Centricity Practice Solutions, athenahealth product) and Callen-Lorde (NextGen Ambulatory EHR, version 5.9/8.4) include patient demographics; registration and appointments; claims; encounter or problem list diagnoses; vital signs; lab orders and results; prescriptions; procedure or referral orders; provider notes; PROs conducted as part of

routine clinical care (eg, screening for smoking, depression, and violence); imaging services; behavioral health data; dental care data; and information on patients with acute, chronic, or episodic conditions requiring special attention. These comprehensive outpatient data sources capture information on a broad range of primary care services, the most common services used by US patients. These data sources also include specialty care services to inform research questions regarding medical gender affirmation, HIV prevention, and HIV care. The LEGACY RDW is designed to enhance the breadth of the horizontal outpatient data sets by adding vertical depth with self-reported survey data from patients. Integrating electronic patient-reported survey data allows gathering of information that is not currently captured in the patient record (eg, incarceration, desires for gender-affirming procedures, and experiences in health care) to achieve the main study aims.

Figure 2. LEGACY cohort: study flow diagram. EHR: electronic health record.



EHR Data Submission Procedures

A data usage agreement (DUA) was established before Callen-Lorde shares any identifying information regarding their patients with Fenway Health.

Data come directly from the partnering site. Partners have access to a secure FTP (file transfer protocol) server within Fenway Health's firewall to transfer the limited data set. Data partners have their own user IDs and passwords, and each data partner's data set is segregated into individual directories. A waiver of consent and authorization specifically for patient data coming from partners' EHRs was granted because it is not practicable to go back and obtain consent and authorization from the over 5000 patients whose health records make up the RDW.

LEGACY Surveys

RenderX

Self-report survey data for TGD patients are collected using REDCap [70,71]. REDCap is a secure web-based app validated to ensure HIPAA-compliant data collection. Survey data collected through REDCap are stored on a secure Fenway Health

https://www.researchprotocols.org/2021/3/e24198

server before being extracted and transferred into the LEGACY RDW. Consent obtained before survey administration is stored in REDCap, with survey data and transferred into the LEGACY RDW along with survey responses.

Although the survey is hosted on Fenway Health's servers, each research site manages survey administration for their own patients. Patient email addresses are maintained within their REDCap study records to enable the emailing of surveys to patients. To permit Callen-Lorde staff to enter their patients' email addresses into Fenway Health's REDCap server, both parties signed a DUA that covers sharing Callen-Lorde's patients' email addresses with database administrators at Fenway Health. Callen-Lorde was given their own REDCap project and log-in credentials for managing their surveys. Database administrators at Fenway created REDCap user access groups that restricted other Fenway Health staff from accessing Callen-Lorde's REDCap records and restricted Callen-Lorde staff from accessing Fenway Health REDCap records. Fenway Health database administrators are the only staff members with access to REDCap study records for both sites.

Fenway Health uses patient medical record numbers (MRNs) as the primary identifier for their patients' REDCap study records. Patient MRNs are replaced with LEGACY study IDs before the survey data are imported into the LEGACY RDW. Callen-Lorde preassigns LEGACY study IDs to their patients and uses the study ID as the primary identifier in their patients' REDCap study records. Callen-Lorde's study staff maintains their own link file connecting their patients' study records back to their MRNs outside of REDCap. Callen-Lorde's patients' MRNs are never entered into the REDCap study records.

Security and Confidentiality

The LEGACY RDW is stored within Fenway Health's secure firewall on a server requiring log-in credentials from authorized Fenway Health staff. Only the Fenway Health database administrators assigned to the project have direct access to the full RDW. All other study personnel who require access to any data elements are given access to the appropriate data elements according to their role and need. In preliminary steps, data structures are designed to separate personal identifiers from other critical data, further enhancing protection. All partnering organizations meet or exceed the requirements for patient data safety established in the federal HIPAA guidelines.

Confidentiality Agreements

All persons employed by Fenway Health and Callen-Lorde sign a confidentiality agreement. Fenway Health has an excellent record of using EHR data for research without breach of confidentiality. No individual-identifying data will be published or released, and data will be summarized and presented in public forums only as aggregate measures or as results from statistical analyses.

Statistical Considerations

The study outcomes are viral suppression (for TGD patients living with HIV); PrEP uptake (for TGD patients not living with HIV); and incident syphilis, gonorrhea, and chlamydia diagnoses by anatomical site (for all patients, irrespective of HIV status). The primary exposure is medical gender affirmation (hormones and surgery).

Sample Size

We assumed α =.05 (two-tailed; type I error rate) and β =.20 (type II error rate) for sample size estimation. The primary power analysis is based on virologic suppression (<200 copies per ml: yes or no) for TGD patients living with HIV (Tables 2 and 3). We hypothesize that medical gender affirmation (hormones and surgery vs none) will increase the proportion of HIV-infected TGD patients achieving viral suppression across follow-up. There is substantial variability in viral suppression rates among TGD people (eg, 50%-81%) [10-12,72,73]. A 25% increase in the proportion of TGD patients achieving viral suppression (moderate treatment effect), from 51% at baseline to 76% at follow-up, will require a minimum sample size of 182 patients living with HIV. Analyses of PrEP uptake and STI diagnoses are equally well-powered.



Table 2. LEGACY cohort: parameter estimates used in sample size estimation for viral suppression, pre-exposure prophylaxis uptake, and sexually transmitted infection diagnosis.

Outcome variable	Parameter estimate	
Viral suppression		
P_0^{a}	0.51	
P_1^{b}	0.76	
Odds ratio ^c	3.04	
Risk ratio ^d	1.49	
PrEP ^e uptake		
P ₀	0.011	
P ₁	0.048	
Odds ratio	4.53	
Risk ratio	4.36	
STI ^f diagnosis		
P ₀	0.052	
P ₁	0.210	
Odds ratio	4.85	
Risk ratio	4.04	

 $^{a}P_{0}$: risk in group 0 (baseline risk).

^bP₁: risk in group 1 (exposed).

^cOdds ratio: $((P_1/(1-P_1))/(P_0/(1-P_0)))$.

^dRisk ratio: (P_1 to P_0).

^ePrEP: pre-exposure prophylaxis.

^fSTI: sexually transmitted infection.

Outcome variable	Outcome+	Outcome-	Total	
Viral suppression			· · · · ·	
Group 1	113	36	149	
Group 0	17	16	33	
Total	130	52	182	
PrEP ^a uptake				
Group 1	49	967	1016	
Group 0	2	221	223	
Total	51	1188	1239	
STI ^b diagnosis				
Group 1	45	168	213	
Group 0	2	45	47	
Total	47	213	260	

^aPrEP: pre-exposure prophylaxis.

XSL•FO RenderX

^bSTI: sexually transmitted infection.

Data Analysis

Descriptive statistics (eg, frequencies, means, and standard deviations) will be obtained to summarize the variables. Bivariate tests (*t* tests or χ^2) will examine differences by site. Subsequent analyses will use appropriate statistical procedures to adjust for site differences if necessary. Bivariate tests (*t* tests or χ^2) will examine medical gender affirmation by HIV outcomes of interest, followed by multivariable regression models. Analyses will use SAS software with two-tailed tests and an alpha .05-level of significance.

Aim 1 analyses will involve descriptive statistics to characterize medical gender affirmation exposures and HIV prevention continuum (HIVPC) and HIV care continuum (HIVCC) outcomes at baseline and each follow-up over 12 months. We will model longitudinal HIV-related outcome trajectories as a function of medical gender affirmation using generalized estimating equations [74]. Models will be adjusted for individual, interpersonal, and structural covariates and confounders. Moderators (eg, age, race, and gender identity) will be tested to identify TGD patients at the highest and lowest risk of adverse outcomes. For example, we will evaluate whether racial or ethnic self-identification (people of color vs White) is an effect modifier of hormones and viral suppression (ie, whether there is heterogeneity in treatment effects by race). Analyses will be appropriately stratified for heterogeneous treatment effects.

In aim 2, we will longitudinally model within-person changes in mental health diagnoses and response to standardized behavioral assessments from baseline (prehormones) to 12-months (aim 2) among TGD patients prospectively initiating hormone therapy at cohort entry. Mediational models will test whether changes in mental health explain the effect of medical gender affirmation on improved HIVPC or HIVCC outcomes.

Aim 3 analyses will entail descriptive statistics to characterize patient satisfaction with medical gender affirmation received, unmet needs and future desires for medical gender affirmation, and barriers and facilitators of medical gender affirmation.

Missing data can create significant problems in the analysis or interpretation of longitudinal data. Statistical summaries will be used to describe the missing data. We will assess patterns of missing data between or within follow-ups [75-77], comparing patients in care with those who drop out of care. We will use modern missing data techniques as appropriate, such as multiple imputation [78,79]. The impact of unmeasured confounders will be evaluated via sensitivity analyses [80]. We will also test for heterogeneity of treatment effects in medical gender affirmation and HIVPC or HVCC outcomes, consistent with the PCORI (Patient-Centered Outcomes Research Institute) methodology standards.

Fenway Health is the lead for data analysis and the creation of analytic data sets. This group is staffed by doctoral and master's level biostatisticians who have extensive experience analyzing health outcomes using various statistical approaches. For LEGACY, they will be the primary resource for statistical consulting on any future grant proposals, concept sheets, study design, statistical analyses, and manuscript preparation. A

https://www.researchprotocols.org/2021/3/e24198

delineated concept proposal process is in place to facilitate collaborations or data requests for the cohort. Any requests for access to the analysis data sets require previous approval from the principal investigator and applicable oversight bodies such as PCORI or the Fenway IRB.

Results

Formative Research Findings: Focus Groups

The contract began in April 2018. The Fenway Health IRB approved the formative focus group procedures in June 2018. All formative focus groups were conducted between August and October 2018. Among the 28 focus group participants, the mean age was 34 years (range 18-66 years); 13 identified as female, 12 were identified as male, and 3 identified as nonbinary; 12 were White, 5 Black or African American, 5 multiracial, 3 Asian or Pacific Islander, and 3 other race; and 8 identified as Hispanic or Latinx.

Several themes emerged from focus groups that informed cohort protocol and procedures:

- 1. Study population: participants strongly advocated for the inclusion of gender nonbinary patients in the research. They suggested that the team intentionally outreach to and engage TGD communities for inclusion and participation.
- 2. Research topics: participants felt that the reinforcement of negative transgender narratives was the main cause of research fatigue in the TGD community. Thus, they wanted the study to ask TGD patients about resiliencies and strengths, in addition to disparities and deficits.
- 3. Integration of clinical care and research: participants liked how the study was being integrated into their primary care, making participating efficient and low barrier. Most participants were comfortable with their medical records being accessed for the purposes of the study. Participants felt specimen collection for HIV or STIs should be optional and that the uses of the specimens should be clearly and transparently explained through an informed consent process separate from that of the survey.
- 4. Incentives for participation: there was a range of opinions regarding financial compensation and incentives. In 2 of the focus groups, participants strongly felt that the survey portion of the study should be remunerated, citing financial disparities facing TGD populations. Other groups felt that financial compensation was not required. These participants felt that the survey content alone would keep participants engaged and that the mission of the project was compensation enough.
- 5. Dissemination activities: focus group participants expressed the importance of disseminating research findings back to the community. They wanted results to be shared throughout the entire research process, rather than waiting until the end to hear about it or to not hear about it at all.

Cohort Recruitment, Enrollment, and Retention

The longitudinal cohort was approved by the IRB in January 2019. Prospective cohort enrollment began at Fenway Health in February 2019 and at Callen-Lorde in August 2019. Enrollment will continue through August 2020. As of April

XSL•FO RenderX

2020, 7821 patients have been enrolled in the LEGACY RDW and 1756 have completed the additional baseline LEGACY survey. The baseline characteristics of the TGD patients in the RDW and survey are shown in Tables 4 and 5, respectively. Recruitment strategies that have demonstrated success include posting of study flyers in exam rooms and patient waiting areas (see Figure 3 for an example), educating providers about the study to facilitate successful patient referrals and linkages to

the research (eg, presenting on the study to medical departments), and building a study identity that links to and is integrated with each clinical site's transgender health program and services. Ongoing retention efforts consist of frequent reminder emails about upcoming survey participation and dissemination of study e-newsletters, which contain preliminary findings from the cohort to date (see Figure 4 for an example).

XSL•FO

Reisner et al

Table 4. Baseline electronic health record data for transgender and nonbinary adult patients (N=7821).

Sociodemographics	Values ^a , n (%)
Age (years)	
18-24	2165 (27.68)
25-29	2117 (27.07)
30-39	2193 (28.04)
40-49	705 (9.01)
50-59	404 (5.17)
≥60	237 (3.03)
Gender identity	
Female	2900 (37.08)
Male	2643 (33.79)
Genderqueer	1700 (21.74)
Missing	578 (7.39)
Sex assigned at birth	
Female	4064 (51.96)
Male	3649 (46.66)
Missing	108 (1.38)
Race	
American Indian or Alaska Native	74 (0.95)
Asian	378 (4.83)
Black or African American	1070 (13.68)
Multiracial	475 (6.07)
Pacific Islander	61 (0.79)
White	4717 (60.31)
Missing	1046 (13.37)
Ethnicity	
Hispanic or Latinx	1152 (14.73)
Non-Hispanic or Latinx	5093 (65.12)
Missing	1576 (20.15)
Gender affirmation	
Current hormone prescription	
Yes	6855 (87.65)
No	966 (12.35)
HIV and STIs ^b	
HIV-positive serostatus	
Yes	421 (5.38)
No	7400 (94.62)
Current PrEP ^c prescription	
Yes	727 (9.30)
No	727 (5.50) 7094 (90.70)
Previous STI diagnosis (non-HIV)	1024 (20.10)
Yes	3257 (41.64)

https://www.researchprotocols.org/2021/3/e24198

XSL•FO RenderX

Reisner et al

Sociodemographics	Values ^a , n (%)
No	4564 (58.36)

^aData from transgender and gender diverse patients with a primary care medical visit between January 7, 2018, and February 29, 2020.

^bSTI: sexually transmitted disease.

^cPrEP: pre-exposure prophylaxis.

Table 5. Baseline patient-reported survey data for transgender and nonbinary adult patients (n=1756). Data from transgender and gender diverse patients with a primary care medical visit between January 7, 2018, and February 29, 2020.

Sociodemographics	Values, n (%)
Age (years; n=1756)	
18-24	582 (33.14)
25-29	440 (25.06)
30-39	476 (27.11)
40-71	253 (14.41)
Missing	5 (0.28)
Gender identity (n=1756)	
Trans man	743 (42.31)
Trans woman	504 (28.70)
Genderqueer or nonbinary AFAB ^a	382 (21.75)
Genderqueer or nonbinary AMAB ^b	95 (5.41)
Missing	32 (1.83)
Sex assigned at birth (n=1756)	
Female	1130 (64.35)
Male	610 (34.74)
Missing	16 (0.91)
Race (n=1756) ^c	
American Indian or Alaska Native	0 (0.0)
Asian	52 (2.96)
Black or African American	76 (4.33)
Latinx	87 (4.95)
Multiracial	245 (13.95)
Native Hawaiian or Other Pacific Islander	11 (0.63)
White	1253 (71.36)
Another race	17 (0.97)
Missing	15 (0.85)
Ethnicity (n=1756) ^c	
Hispanic or Latinx	175 (9.97)
Non-Hispanic or Latinx	1566 (89.18)
Missing	15 (0.85)
Sexual orientation (n=1756)	
Asexual	72 (4.10)
Bisexual	286 (16.29)
Gay	126 (7.18)
Lesbian	179 (10.19)
Pansexual	234 (13.33)
Queer	544 (30.98)
Questioning or unsure	54 (3.07)
Straight or heterosexual	211 (12.01)
Another sexual orientation	34 (1.94)



XSL•FO RenderX JMIR Res Protoc 2021 | vol. 10 | iss. 3 | e24198 | p. 15 (page number not for citation purposes)

Reisner et al

Sociodemographics	Values, n (%)
Missing	16 (0.91)
Educational attainment (n=1756)	
High school diploma or less	193 (10.99)
Associate's degree, vocational or technical school, or some college	529 (30.12)
4-year degree	633 (36.05)
Graduate degree	282 (16.06)
Another level of education	17 (0.97)
Missing	102 (5.81)
Type of health insurance (n=1756)	
None	51 (2.91)
Public	446 (25.40)
Private	1182 (67.31)
Missing	77 (4.38)
Lifetime hormone use (n=1756)	
Taken hormones	1456 (82.91)
Have not taken hormones but interested in taking them	234 (13.33)
Have not taken hormones and not interested in taking them	62 (3.53)
Missing	4 (0.23)
Current hormone use (n=1456)	
Yes	1399 (96.09)
No	57 (3.91)
History of gender-affirming surgeries or procedures (n=1756)	
Yes	1009 (57.46)
No	746 (42.48)
Missing	1 (0.06)
Gender-affirming surgeries or procedures by region (dichotomous; n=1009)	
Any facial or voice procedures	161 (15.96)
Any chest procedures	624 (61.84)
Any abdomen or bottom procedures	305 (30.23)
Heard about pre-exposure prophylaxis for HIV prevention? (n=1756)	
Yes	1395 (79.44)
No	240 (13.67)
I do not know	28 (1.59)
Missing	93 (5.30)
Ever taken pre-exposure prophylaxis? (n=1395)	
Yes	136 (9.75)
No	1255 (89.96)
Missing	4 (0.29)
Ever been tested for HIV? (n=1756)	
Yes	1151 (65.55)
No	409 (23.29)
I do not know	106 (6.04)
Missing	90 (5.12)

https://www.researchprotocols.org/2021/3/e24198

XSL•FO RenderX JMIR Res Protoc 2021 | vol. 10 | iss. 3 | e24198 | p. 16 (page number not for citation purposes)

Reisner et al

Sociodemographics	Values, n (%)	
Result of most recent HIV test (n=1151)		
HIV positive	19 (1.65)	
HIV negative	1094 (95.05)	
Undetermined	7 (0.61)	
I do not know	25 (2.17)	
Missing	6 (0.52)	
Ever had an STI ^d test (non-HIV; n=1756)		
Yes	1194 (68.00)	
No	372 (21.18)	
I do not know	95 (5.41)	
Missing	95 (5.41)	
Ever tested positive for an STI (non-HIV; n=1194)		
Yes	246 (20.60)	
No	926 (77.55)	
I do not know	15 (1.26)	
Missing	7 (0.59)	
Clinically significant depression ^e (n=1753)		
Yes	604 (34.46)	
No	1149 (65.54)	
Clinically significant anxiety ^e (n=1753)		
Yes	744 (42.44)	
No	1008 (57.50)	
Missing	1 (0.06)	

^aAFAB: assigned female sex at birth.

^bAMAB: assigned male sex at birth.

^cRace and ethnicity are assessed using a single item. Participants who select only Latinx for their racial or ethnic identity are coded to have a race of Latinx. Any participant who selects Hispanic or Latinx (not mutually exclusive) is coded to have an ethnic identity of Hispanic or Latinx.

^dSTI: sexually transmitted disease.

^eThe frequency of depressive and anxious symptoms experienced over the past 2 weeks is assessed using the Patient Health Questionnaire-4, comprising 4 items with response options ranging from not at all (0) to nearly every day (3). The cutoff for clinically significant depression is a score of >3 summed across the 2 items assessing depressive symptoms (feeling down, depressed, or hopeless and little interest or pleasure in doing things). The cutoff for clinically significant anxiety is a score of >3 summed across the 2 items for anxious symptoms (feeling nervous, anxious, or on edge and not being able to control worrying).



Figure 3. LEGACY cohort: example of study recruitment flyer.

WHAT DO YOU WANT YOUR LEGACY TO BE?

Did you know that Fenway Health and Callen-Lorde serve the largest number of trans and non-binary (TGNB) patients in the country? Combined, Fenway and Callen-Lorde serve almost 10,000 TGNB people. Collectively, our voices have power.

How can we make healthcare for TGNB people even better? Ask TGNB people!

The LEGACY Project is the first community-based transgender cohort study...EVER. We are using health information from the clinic and survey data to see how gender-affirming healthcare affects health outcomes like quality of life, mental health, and sexual health. The LEGACY Project is an opportunity to share your healthcare experiences and inform care for TGNB people nationally. With the information gained in this study, we hope to influence approaches to transgender health across the nation and worldwide.



The LEGACY Project is led, designed, and run by and for TGNB people. Our research team is led by TGNB scientists and experts at both Fenway Health and Callen-Lorde. It's our mission to host a study that represents all of our TGNB patients.

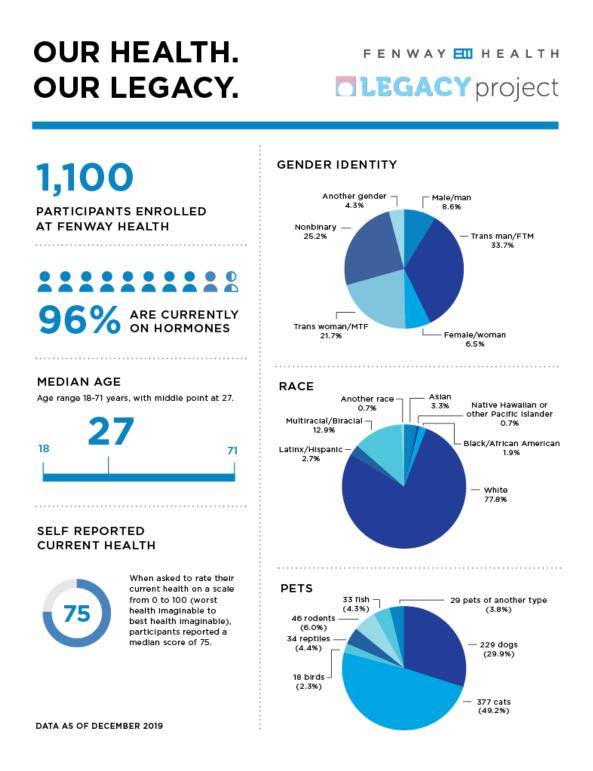
To participate in The LEGACY Project, talk to your medical provider at your next appointment. You can take the survey at your appointment, or it can be emailed to you to complete at a later time. Everyone will take 3 surveys over the course of one year. After you complete each survey, you will be entered into a raffle to win a \$50 gift card!

FENWAY 🎞 HEALTH

TFIR-95



Figure 4. LEGACY cohort: example of participant newsletter.



Discussion

RenderX

Principal Findings

This study is an unprecedented opportunity to evaluate the impact of medical gender affirmation on HIV-related health among TGD patients, an understudied health disparities population. LEGACY will uniquely contribute to the longitudinal evidence base on medical gender affirmation and

https://www.researchprotocols.org/2021/3/e24198

HIV-related health in TGD patients. The comprehensive research methodology links biobehavioral longitudinal data from multiple sources, including EHR, patient self-reported outcomes, and biospecimen testing. Patient-centeredness and scientific rigor are assured through the ongoing engagement of TGD people, including as community members, clinicians, scientists, and site staff.

The LEGACY cohort can serve as a platform for ongoing and new research studies. The common data model used for the

study is flexible and offers the potential to easily build out and enhance the cohort with new research sites and patients in the future to create a large repository. Furthermore, the cohort infrastructure can be leveraged by other research projects, such as case-control studies interested in isolating iatrogenic effects of particular medical gender affirmation exposures, biomedical investigations such as pharmacokinetic studies of drug-hormone interactions, or mixed methods quantitative-qualitative designs to gather in-depth perspectives on health care needs. By characterizing the impact of medical gender affirmation on the lives of TGD patients, findings from the LEGACY cohort will inform evidence-based clinical care for TGD patients, including optimal interventions to improve HIV-related health disparities.

Limitations

Limitations of the study are weaknesses inherent in a clinical cohort that recruits existing and new patients, including *clinic patient bias* and limited generalizability. For example, the cohort is relatively young in terms of age and has lower rates of lacking health insurance than previous research [24], which may challenge the generalizability of findings. Another limitation is the self-selection of participants into treatments (eg, patients

self-select hormones). However, the LEGACY cohort overcomes many of the limitations of other TGD cohorts, namely, lack of racial and ethnic diversity, restriction to TGD patients in gender clinics, and a high number of nonbinary-identified patients.

Dissemination Plans

Patients and stakeholders will be engaged in dissemination activities, both to the scientific community and the TGD communities. CAB, SAB, and RSC members will be given the opportunity to present study findings at relevant conferences and will be involved in the writing of peer-reviewed scientific manuscripts. In addition, the CAB, SAB, and RSC will be responsible for the creation and dissemination of a community report, which will outline the key study findings in lay terms and provide recommendations for community members, patients, and other key stakeholders. Patient and stakeholder partners will be involved in plans to disseminate study findings and to ensure that findings are communicated in understandable, practical, and usable ways that will inform high-quality patient-centered care for TGD people.

Acknowledgments

The authors want to thank the CAB, SAB, and RSC for their invaluable support, insight, and mentorship.

Conflicts of Interest

None declared.

References

- Baral SD, Poteat T, Strömdahl S, Wirtz AL, Guadamuz TE, Beyrer C. Worldwide burden of HIV in transgender women: a systematic review and meta-analysis. Lancet Infect Diseases 2013 Mar;13(3):214-222. [doi: 10.1016/S1473-3099(12)70315-8]
- Clark H, Babu AS, Wiewel EW, Opoku J, Crepaz N. Diagnosed HIV infection in transgender adults and adolescents: results from the national HIV surveillance system, 2009-2014. AIDS Behav 2017 Sep 29;21(9):2774-2783 [FREE Full text] [doi: 10.1007/s10461-016-1656-7] [Medline: 28035497]
- 3. HIV Surveillance Report. Centers for Disease Control and Prevention. 2018. URL: <u>http://www.cdc.gov/hiv/library/reports/</u> <u>hiv-surveillance.html</u> [accessed 2020-05-01]
- 4. Poteat T, Scheim A, Xavier J, Reisner S, Baral S. Global Epidemiology of HIV Infection and Related Syndemics Affecting Transgender People. JAIDS 2016;72:S210-S219. [doi: 10.1097/qai.00000000001087]
- 5. Reisner SL, Murchison GR. A global research synthesis of HIV and STI biobehavioural risks in female-to-male transgender adults. Glob Public Health 2016 Jan 20;11(7-8):866-887. [doi: 10.1080/17441692.2015.1134613]
- Sevelius J. There's no pamphlet for the kind of sex i have: HIV-related risk factors and protective behaviors among transgender men who have sex with nontransgender men. J Assoc Nurses AIDS care 2009 Sep;20(5):398-410. [doi: 10.1016/j.jana.2009.06.001]
- Becasen J, Denard C, Mullins M, Higa D, Sipe T. Estimating the Prevalence of HIV and Sexual Behaviors Among the US Transgender Population: A Systematic Review and Meta-Analysis, 2006–2017. Am J Public Health 2019 Jan;109(1):e1-e8 [FREE Full text] [doi: 10.2105/ajph.2018.304727]
- Fauci AS, Redfield RR, Sigounas G, Weahkee MD, Giroir BP. Ending the HIV Epidemic. J Am Med Assoc 2019 Mar 5;321(9):844. [doi: <u>10.1001/jama.2019.1343</u>]
- 9. Deutsch MB, Glidden DV, Sevelius J, Keatley J, McMahan V, Guanira J, et al. HIV pre-exposure prophylaxis in transgender women: a subgroup analysis of the iPrEx trial. Lancet HIV 2015 Dec;2(12):e512-e519. [doi: 10.1016/s2352-3018(15)00206-4]
- Radix A, Sevelius J, Deutsch MB. Transgender women, hormonal therapy and HIV treatment: a comprehensive review of the literature and recommendations for best practices. J Int AIDS Soc 2016 Jul 17;19:20810. [doi: <u>10.7448/ias.19.3.20810</u>]
- 11. Baguso GN, Gay CL, Lee KA. Medication adherence among transgender women living with HIV. AIDS Care 2016 Feb 24;28(8):976-981. [doi: 10.1080/09540121.2016.1146401]

- 12. Doshi RK, Milberg J, Isenberg D, Matthews T, Malitz F, Matosky M, et al. High Rates of Retention and Viral Suppression in the US HIV Safety Net System: HIV Care Continuum in the Ryan White HIV/AIDS Program, 2011. Clinical Infectious Diseases 2014 Sep 15;60(1):117-125. [doi: 10.1093/cid/ciu722]
- Kuhns LM, Reisner SL, Mimiaga MJ, Gayles T, Shelendich M, Garofalo R. Correlates of PrEP Indication in a Multi-Site Cohort of Young HIV-Uninfected Transgender Women. AIDS Behav 2015 Sep 3;20(7):1470-1477. [doi: <u>10.1007/s10461-015-1182-z</u>]
- 14. Poteat T, Reisner SL, Radix A. HIV epidemics among transgender women. Current Opinion in HIV and AIDS 2014;9(2):168-173. [doi: 10.1097/coh.0000000000000030]
- 15. Poteat T, Wirtz AL, Radix A, Borquez A, Silva-Santisteban A, Deutsch MB, et al. HIV risk and preventive interventions in transgender women sex workers. The Lancet 2015 Jan;385(9964):274-286. [doi: 10.1016/s0140-6736(14)60833-3]
- 16. Operario D, Nemoto T. HIV in Transgender Communities: Syndemic Dynamics and a Need for Multicomponent Interventions. JAIDS Journal of Acquired Immune Deficiency Syndromes 2010;55:S91-S93. [doi: <u>10.1097/qai.0b013e3181fbc9ec</u>]
- Bockting W, Coleman E, Deutsch MB, Guillamon A, Meyer I, Meyer W, et al. Adult development and quality of life of transgender and gender nonconforming people. Current Opinion in Endocrinology & Diabetes and Obesity 2016;23(2):188-197. [doi: <u>10.1097/med.000000000232</u>]
- Reisner SL, Vetters R, Leclerc M, Zaslow S, Wolfrum S, Shumer D, et al. Mental Health of Transgender Youth in Care at an Adolescent Urban Community Health Center: A Matched Retrospective Cohort Study. Journal of Adolescent Health 2015 Mar;56(3):274-279. [doi: 10.1016/j.jadohealth.2014.10.264]
- Reisner SL, Biello KB, White Hughto JM, Kuhns L, Mayer KH, Garofalo R, et al. Psychiatric Diagnoses and Comorbidities in a Diverse, Multicity Cohort of Young Transgender Women. JAMA Pediatr 2016 May 01;170(5):481. [doi: <u>10.1001/jamapediatrics.2016.0067</u>]
- 20. Reisner SL, White Hughto JM, Gamarel KE, Keuroghlian AS, Mizock L, Pachankis JE. Discriminatory experiences associated with posttraumatic stress disorder symptoms among transgender adults. Journal of Counseling Psychology 2016 Oct;63(5):509-519. [doi: 10.1037/cou0000143]
- Bockting WO, Miner MH, Swinburne Romine RE, Hamilton A, Coleman E. Stigma, Mental Health, and Resilience in an Online Sample of the US Transgender Population. Am J Public Health 2013 May;103(5):943-951. [doi: 10.2105/ajph.2013.301241]
- 22. Nuttbrock L, Hwahng S, Bockting W, Rosenblum A, Mason M, Macri M, et al. Psychiatric Impact of Gender-Related Abuse Across the Life Course of Male-to-Female Transgender Persons. Journal of Sex Research 2010 Jan 22;47(1):12-23. [doi: 10.1080/00224490903062258]
- 23. Blosnich JR, Brown GR, Shipherd, PhD JC, Kauth M, Piegari RI, Bossarte RM. Prevalence of Gender Identity Disorder and Suicide Risk Among Transgender Veterans Utilizing Veterans Health Administration Care. Am J Public Health 2013 Oct;103(10):e27-e32. [doi: 10.2105/ajph.2013.301507]
- 24. James S, Herman J, Rankin S, Mottet L, Anafi M. The Report of the 2015 US Transgender Survey. Washington, DC: National Center for Transgender Equality; 2016. URL: <u>http://www.ustranssurvey.org/</u> [accessed 2020-05-01]
- Nuttbrock L, Bockting W, Rosenblum A, Hwahng S, Mason M, Macri M, et al. Gender Abuse, Depressive Symptoms, and Substance Use Among Transgender Women: A 3-Year Prospective Study. Am J Public Health 2014 Nov;104(11):2199-2206. [doi: <u>10.2105/ajph.2014.302106</u>]
- 26. Dowshen N, Matone M, Luan X, Lee S, Belzer M, Fernandez MI, et al. Behavioral and Health Outcomes for HIV+ Young Transgender Women Linked To and Engaged in Medical Care. LGBT Health 2016 Apr;3(2):162-167. [doi: 10.1089/lgbt.2014.0062]
- 27. Reisner SL, White JM, Mayer KH, Mimiaga MJ. Sexual risk behaviors and psychosocial health concerns of female-to-male transgender men screening for STDs at an urban community health center. AIDS Care 2013 Nov 09;26(7):857-864. [doi: 10.1080/09540121.2013.855701]
- 28. Reisner SL, White Hughto JM, Pardee D, Sevelius J. Syndemics and gender affirmation: HIV sexual risk in female-to-male trans masculine adults reporting sexual contact with cisgender males. Int J STD AIDS 2016 Jul 11;27(11):955-966. [doi: 10.1177/0956462415602418]
- Sevelius JM, Reznick OG, Hart SL, Schwarcz S. Informing Interventions: The Importance of Contextual Factors in the Prediction of Sexual Risk Behaviors among Transgender Women. AIDS Education and Prevention 2009 Apr;21(2):113-127. [doi: <u>10.1521/aeap.2009.21.2.113</u>]
- 30. Deutsch M, Feldman J. Updated recommendations from the world professional association for transgender health standards of care. American Family Physician 2013;87(2):89-93. [doi: <u>10.30820/9783837969184-45</u>]
- 31. Deutsch M, Radix A, Reisner S. What's in a guideline? Developing collaborative and sound research designs that substantiate best practice recommendations for transgender health care. AMA Journal of Ethics 2016;18(11):1098-1106. [doi: 10.1001/journalofethics.2016.18.11.stas1-1611]
- 32. White Hughto JM, Reisner SL. A Systematic Review of the Effects of Hormone Therapy on Psychological Functioning and Quality of Life in Transgender Individuals. Transgender Health 2016 Jan;1(1):21-31. [doi: 10.1089/trgh.2015.0008]

- 33. Wierckx K, Mueller S, Weyers S, Van Caenegem E, Roef G, Heylens G, et al. Long Term Evaluation of Cross Sex Hormone Treatment in Transsexual Persons. The Journal of Sexual Medicine 2012 Oct;9(10):2641-2651. [doi: 10.1111/j.1743-6109.2012.02876.x]
- 34. Wierckx K, Van Caenegem E, Schreiner T, Haraldsen I, Fisher A, Toye K, et al. Cross Sex Hormone Therapy in Trans Persons Is Safe and Effective at Short - Time Follow - Up: Results from the European Network for the Investigation of Gender Incongruence. The Journal of Sexual Medicine 2014 Aug;11(8):1999-2011. [doi: 10.1111/jsm.12571]
- 35. Myers SC, Safer JD. INCREASED RATES OF SMOKING CESSATION OBSERVED AMONG TRANSGENDER WOMEN RECEIVING HORMONE TREATMENT. Endocrine Practice 2017 Jan;23(1):32-36. [doi: 10.4158/ep161438.or]
- 36. Keo-Meier CL, Herman LI, Reisner SL, Pardo ST, Sharp C, Babcock JC. Testosterone treatment and MMPI–2 improvement in transgender men: A prospective controlled study. Journal of Consulting and Clinical Psychology 2015 Feb;83(1):143-156. [doi: 10.1037/a0037599]
- 37. Wilson EC, Chen Y, Arayasirikul S, Wenzel C, Raymond HF. Connecting the Dots: Examining Transgender Women's Utilization of Transition-Related Medical Care and Associations with Mental Health, Substance Use, and HIV. J Urban Health 2014 Dec 5;92(1):182-192. [doi: 10.1007/s11524-014-9921-4]
- Sevelius J, Chakravarty D, Neilands TB, Keatley J, Shade SB, Johnson MO, et al. Evidence for the Model of Gender Affirmation: The Role of Gender Affirmation and Healthcare Empowerment in Viral Suppression Among Transgender Women of Color Living with HIV. AIDS Behav 2019 May 29. [doi: 10.1007/s10461-019-02544-2]
- Reisner SL, Deutsch MB, Bhasin S, Bockting W, Brown GR, Feldman J, et al. Advancing methods for US transgender health research. Current Opinion in Endocrinology & Diabetes and Obesity 2016;23(2):198-207. [doi: 10.1097/med.0000000000229]
- 40. Coleman E, Bockting W, Botzer M, Cohen-Kettenis P, DeCuypere G, Feldman J, et al. Standards of Care for the Health of Transsexual, Transgender, and Gender-Nonconforming People, Version 7. International Journal of Transgenderism 2012 Aug;13(4):165-232. [doi: 10.1080/15532739.2011.700873]
- 41. Glynn T, Gamarel K, Kahler C, Operario D, Iwamoto M, Nemoto T. The role of gender affirmation in psychological well-being among transgender women. Psychol Sex Orientat Gend Divers 2016;3(3):336-344. [doi: 10.1037/e504962016-001]
- 42. Reisner SL, Bradford J, Hopwood R, Gonzalez A, Makadon H, Todisco D, et al. Comprehensive Transgender Healthcare: The Gender Affirming Clinical and Public Health Model of Fenway Health. J Urban Health 2015 Mar 17;92(3):584-592. [doi: <u>10.1007/s11524-015-9947-2</u>]
- 43. Engel G. The clinical application of the biopsychosocial model. Am J Psychiatry 1980;137(5):535-544. [doi: 10.1093/med/9780190628871.003.0002]
- 44. Engel G. The need for a new medical model: a challenge for biomedicine. Science 1977 Apr 08;196(4286):129-136. [doi: 10.1126/science.847460]
- 45. Sevelius JM. Gender Affirmation: A Framework for Conceptualizing Risk Behavior Among Transgender Women of Color. Sex Roles 2012 Sep 30;68(11-12):675-689. [doi: <u>10.1007/s11199-012-0216-5</u>]
- 46. Maslow A. Motivation & Personality. New York: Addison-Wesley Educational Publishers Inc; 1987.
- 47. Maslow AH. A theory of human motivation. Psychol Rev 1943 Jul;50(4):370-396. [doi: 10.1037/h0054346]
- 48. Reisner SL, Radix A, Deutsch MB. Integrated and Gender-Affirming Transgender Clinical Care and Research. J Acquir Immune Defic Syndr 2016;72:S235-S242. [doi: 10.1097/qai.000000000001088]
- 49. Glaser B, Strauss A. The Discovery of Grounded Theory. New York: Routledge; 2017.
- 50. Grasso C, McDowell M, Goldhammer H, Keuroghlian A. Planning and implementing sexual orientation and gender identity data collection in electronic health records. Journal of the American Medical Informatics Association 2019;26(1):66-70. [doi: 10.1093/jamia/ocy137]
- 51. National LGBTQIA+ Health Education Center. Ready, Set, Go! Guidelines and Tips for Collecting Patient Data on Sexual Orientation and Gender Identity (SOGI) 2020 Update. Boston, MA: The Fenway Institute; 2020. URL: <u>https://www.lgbtqiahealtheducation.org/wp-content/uploads/2018/03/TFIE-47_Updates-2020-to-Ready-Set-Go-publication_6.29.20.pdf</u> [accessed 2020-12-01]
- 52. Meyer I, Bockting WO, Herman JL, Reisner SL, Choi SK. TransPop Study Questionnaire for Transgender-Identified Adults and Measure Sources. Los Angeles: UCLA; 2016. URL: <u>http://www.transpop.org/methods</u> [accessed 2020-12-01]
- 53. Grant J, Mottet L, Tanis J, Harrison J, Herman J, Keisling M. Injustice at Every Turn: A Report of the National Transgender Discrimination Survey. Washington, DC: National Center for Transgender Equality and National Gay & Lesbian Task Force; 2011. URL: https://www.transequality.org/sites/default/files/docs/resources/NTDS_Report.pdf [accessed 2020-12-01]
- 54. Wirtz AL, Poteat T, Radix A, Althoff KN, Cannon CM, Wawrzyniak AJ, et al. American Cohort to Study HIV Acquisition Among Transgender Women in High-Risk Areas (The LITE Study): Protocol for a Multisite Prospective Cohort Study in the Eastern and Southern United States. JMIR Res Protoc 2019 Oct 3;8(10):e14704. [doi: 10.2196/14704]
- 55. Kuhns LM, Mimiaga MJ, Reisner SL, Biello K, Garofalo R. Project LifeSkills a randomized controlled efficacy trial of a culturally tailored, empowerment-based, and group-delivered HIV prevention intervention for young transgender women: study protocol. BMC Public Health 2017 Sep 16;17(1). [doi: 10.1186/s12889-017-4734-5]

- 56. REISNER SL, HUGHTO JM, DUNHAM EE, HEFLIN KJ, BEGENYI JB, COFFEY-ESQUIVEL J, et al. Legal protections in public accommodations settings: a critical public health issue for transgender and gender-nonconforming people. Milbank Quarterly 2015 Jul 29;93(3):484-515. [doi: 10.1111/1468-0009.12127]
- 57. Reisner SL, Deutsch MB, Peitzmeier SM, White Hughto JM, Cavanaugh T, Pardee DJ, et al. Comparing self- and provider-collected swabbing for HPV DNA testing in female-to-male transgender adult patients: a mixed-methods biobehavioral study protocol. BMC Infect Dis 2017 Jun 23;17(1). [doi: 10.1186/s12879-017-2539-x]
- Sevelius J, Poteat T, Luhur W, Reisner S, Meyer I. HIV Testing and PrEP Use in a National Probability Sample of Sexually Active Transgender People in the United States. J Acquir Immune Defic Syndr 2020;84(5):437-442. [doi: 10.1097/qai.00000000002403]
- 59. Kalichman SC, Amaral CM, Swetzes C, Jones M, Macy R, Kalichman MO, et al. A Simple Single-Item Rating Scale to Measure Medication Adherence: Further Evidence for Convergent Validity. J Int Assoc Physicians AIDS Care 2009 Dec 15;8(6):367-374. [doi: 10.1177/1545109709352884]
- 60. Deutsch M, Cavanaugh T, White-Hughto J, Peitzmeier S, Pardee D, McLean S. Best Practices for Obtaining a Sexual Health History with Trans Masculine Individuals: Lessons Learned From Self-Administered Surveys and Provider-Collected Clinical Interview Data. 2016 Presented at: World Professional Association for Transgender Health Annual Symposium; June 20, 2016; Amsterdam, Netherlands.
- 61. Schoenbaum M, Kessler RC, Gilman SE, Colpe LJ, Heeringa SG, Stein MB, et al. Predictors of Suicide and Accident Death in the Army Study to Assess Risk and Resilience in Servicemembers (Army STARRS). JAMA Psychiatry 2014 May 01;71(5):493. [doi: 10.1001/jamapsychiatry.2013.4417]
- 62. Kroenke K, Spitzer RL, Williams JB, Lowe B. An Ultra-Brief Screening Scale for Anxiety and Depression: The PHQ-4. Psychosomatics 2009 Dec 08;50(6):613-621. [doi: 10.1176/appi.psy.50.6.613]
- Kessler R, Andrews G, Colpe L, Hiripi E, Mroczek D, Normand S, et al. Short screening scales to monitor population prevalences and trends in non-specific psychological distress. Psychol Med 2002 Sep 26;32(6):959-976. [doi: 10.1017/s0033291702006074]
- 64. Schneider C, Cerwenka S, Nieder TO, Briken P, Cohen-Kettenis PT, De Cuypere G, et al. Measuring Gender Dysphoria: A Multicenter Examination and Comparison of the Utrecht Gender Dysphoria Scale and the Gender Identity/Gender Dysphoria Questionnaire for Adolescents and Adults. Arch Sex Behav 2016 Feb 16;45(3):551-558. [doi: 10.1007/s10508-016-0702-x]
- 65. Herdman M, Gudex C, Lloyd A, Janssen M, Kind P, Parkin D, et al. Development and preliminary testing of the new five-level version of EQ-5D (EQ-5D-5L). Qual Life Res 2011 Apr 9;20(10):1727-1736. [doi: 10.1007/s11136-011-9903-x]
- 66. Bradley KA, DeBenedetti AF, Volk RJ, Williams EC, Frank D, Kivlahan DR. AUDIT-C as a Brief Screen for Alcohol Misuse in Primary Care. Alcoholism Clin Exp Res 2007 Jul;31(7):1208-1217. [doi: 10.1111/j.1530-0277.2007.00403.x]
- 67. Skinner H. The drug abuse screening test. Addict Behav 1982;7(4):363-371. [doi: 10.1037/t03979-000]
- 68. Kozee HB, Tylka TL, Bauerband LA. Measuring Transgender Individuals' Comfort With Gender Identity and Appearance. Psychology of Women Quarterly 2012 Apr 19;36(2):179-196. [doi: <u>10.1177/0361684312442161</u>]
- 69. Williams DR, Yan Yu, Jackson JS, Anderson NB. Racial Differences in Physical and Mental Health. J Health Psychol 2016 Jul;2(3):335-351. [doi: 10.1177/135910539700200305]
- Harris PA, Taylor R, Thielke R, Payne J, Gonzalez N, Conde JG. Research electronic data capture (REDCap)—A metadata-driven methodology and workflow process for providing translational research informatics support. Journal of Biomedical Informatics 2009 Apr;42(2):377-381. [doi: 10.1016/j.jbi.2008.08.010]
- 71. Harris PA, Taylor R, Minor BL, Elliott V, Fernandez M, O'Neal L, et al. The REDCap consortium: building an international community of software platform partners. J Biomed Inform 2019 Jul;95:103208. [doi: <u>10.1016/j.jbi.2019.103208</u>]
- 72. Sevelius JM, Saberi P, Johnson MO. Correlates of antiretroviral adherence and viral load among transgender women living with HIV. AIDS Care 2014 Mar 20;26(8):976-982. [doi: <u>10.1080/09540121.2014.896451</u>]
- 73. Deutsch M, Chakravarty D, Rebchook G, Shade S, Sevelius JM. Associations between self-reported hormone use patterns and indicators of HIV care among transgender women of color in four U.S. cities (abstract ID 1886). : Centers for Disease Control and Prevention; 2015 Presented at: National HIV Prevevention Conference; 2015; Atlanta, GA.
- 74. Zeger SL, Liang K, Albert PS. Models for Longitudinal Data: A Generalized Estimating Equation Approach. Biometrics 1988 Dec;44(4):1049. [doi: 10.2307/2531734]
- 75. Allison P. Missing Data. Thousand Oaks, CA: Sage Publication; 2001.
- 76. Schlomer GL, Bauman S, Card NA. Best practices for missing data management in counseling psychology. Journal of Counseling Psychology 2010;57(1):1-10. [doi: 10.1037/a0018082]
- 77. Little R, Rubin D. Statistical Analysis with Missing Data. Hoboken, New Jersey: John Wiley & Sons, Inc; 2002.
- 78. Van Buuren S, Brand JP, Groothuis-Oudshoorn CG, Rubin DB. Fully conditional specification in multivariate imputation. Journal of Statistical Computation and Simulation 2006 Dec;76(12):1049-1064. [doi: 10.1080/10629360600810434]
- 79. van Buuren S. Multiple imputation of discrete and continuous data by fully conditional specification. Stat Methods Med Res 2016 Jul 02;16(3):219-242. [doi: 10.1177/0962280206074463]
- 80. Lin DY, Psaty BM, Kronmal RA. Assessing the Sensitivity of Regression Results to Unmeasured Confounders in Observational Studies. Biometrics 1998 Sep;54(3):948. [doi: 10.2307/2533848]

Abbreviations

CAB: community advisory board DUA: data usage agreement EHR: electronic health record eICF: electronic informed consent form HIPAA: health insurance portability and accountability act HIVCC: HIV care continuum HIVPC: HIV prevention continuum HROL: health-related quality of life **IRB:** institutional review board MRN: medical record number **PrEP:** pre-exposure prophylaxis PRO: patient-reported outcome QA: quality assurance **RDW:** research data warehouse **RSC:** research support coalition SAB: scientific advisory board STI: sexually transmitted infection **TGD:** transgender and gender diverse

Edited by G Eysenbach; submitted 11.09.20; peer-reviewed by A Sharma, P Serrano; comments to author 31.10.20; revised version received 18.11.20; accepted 24.11.20; published 01.03.21

<u>Please cite as:</u> Reisner SL, Deutsch MB, Mayer KH, Potter J, Gonzalez A, Keuroghlian AS, Hughto JMW, Campbell J, Asquith A, Pardee DJ, Pletta DR, Radix A Longitudinal Cohort Study of Gender Affirmation and HIV-Related Health in Transgender and Gender Diverse Adults: The LEGACY Project Protocol JMIR Res Protoc 2021;10(3):e24198 URL: https://www.researchprotocols.org/2021/3/e24198 doi: 10.2196/24198 PMID: <u>33646126</u>

©Sari L Reisner, Madeline B Deutsch, Kenneth H Mayer, Jennifer Potter, Alex Gonzalez, Alex S Keuroghlian, Jaclyn MW Hughto, Juwan Campbell, Andrew Asquith, Dana J Pardee, David R Pletta, Asa Radix. Originally published in JMIR Research Protocols (http://www.researchprotocols.org), 01.03.2021. This is an open-access article distributed under the terms of the Creative Commons Attribution License (https://creativecommons.org/licenses/by/4.0/), which permits unrestricted use, distribution, and reproduction in any medium, provided the original work, first published in JMIR Research Protocols, is properly cited. The complete bibliographic information, a link to the original publication on http://www.researchprotocols.org, as well as this copyright and license information must be included.

