Original Paper

Effectiveness of a Mobile Phone App for Adults That Uses Physical Activity as a Tool to Manage Cigarette Craving After Smoking Cessation: A Study Protocol for a Randomized Controlled Trial

Mary Hassandra¹, PhD; Taru Lintunen¹, PhD; Tarja Kettunen^{2,3}, PhD; Mauno Vanhala⁴, MD; Hanna-Mari Toivonen¹, MSc; Kimmo Kinnunen⁵, MSc; Risto Heikkinen⁶, MSc

Corresponding Author:

Mary Hassandra, PhD Department of Sport Sciences University of Jyväskylä PO Box 35 Jyväskylä, 40014 Finland

Phone: 358 408053979 Fax: 358 408053979

Email: maria.m.chasandra@jyu.fi

Abstract

Background: Results from studies on the effects of exercise on smoking-related variables have provided strong evidence that physical activity acutely reduces cigarette cravings. Mobile technology may provide some valuable tools to move from explanatory randomized controlled trials to pragmatic randomized controlled trials by testing the acute effectiveness of exercise on quitters under real-life conditions. An mHealth app was developed to be used as a support tool for quitters to manage their cigarette cravings.

Objective: The primary aim of this paper is to present the protocol of a study examining the effectiveness of the Physical over smoking app (Ph.o.S) by comparing the point prevalence abstinence rate of a group of users to a comparator group during a 6-month follow-up period.

Methods: After initial Web-based screening, eligible participants are recruited to attend a smoking cessation program for 3 weeks to set a quit smoking date. Fifty participants who succeed in quitting will be randomly allocated to the comparator and experimental groups. Both groups will separately have 1 more counseling session on how to manage cravings. In this fourth session, the only difference in treatment between the groups is that the experimental group will have an extra 10-15 minutes of guidance on how to use the fully automated Ph.o.S app to manage cravings during the follow-up period. Data will be collected at baseline, as well as before and after the quit day, and follow-up Web-based measures will be collected for a period of 6 months. The primary efficacy outcome is the 7-day point prevalence abstinence rate, and secondary efficacy outcomes are number of relapses and cravings, self-efficacy of being aware of craving experience, self-efficacy in managing cravings, and power of control in managing cravings.

Results: Recruitment for this project commenced in December 2014, and proceeded until May 2015. Follow-up data collection has commenced and will be completed by the end of December 2015.

Conclusions: If the Ph.o.S app is shown to be effective, the study will provide evidence for the use of the app as a support tool for people who are trying to manage cravings during smoking cessation programs. It is anticipated that the results of the study will provide knowledge of how physical activity affects cigarette craving in real-life situations and inform the development and delivery of relapse prevention in smoking cessation treatment.



¹Department of Sport Sciences, University of Jyväskylä, Jyväskylä, Finland

²Department of Health Sciences, University of Jyväskylä, Jyväskylä, Finland

³Central Finland Central Hospital, Jyväskylä, Finland

⁴Unit of Family Practice, Central Hospital of Central Finland, University of Eastern Finland, Kuopio, Finland

⁵Agora Center, University of Jyväskylä, Jyväskylä, Finland

⁶Statistical Analysis Services, Analyysitoimisto Statisti Oy, Jyväskylä, Finland

Trial Registration: International Standard Randomized Controlled Trial Number (ISRCTN): ISRCTN55259451; http://www.controlled-trials.com/ISRCTN55259451 (Archived by WebCite at http://www.webcitation.org/6cKF2mzEI)

(JMIR Res Protoc 2015;4(4):e125) doi: 10.2196/resprot.4600

KEYWORDS

behavior change; mHealth app; physical activity; randomized controlled trial; relapse prevention; smoking

Introduction

Although smoking cessation treatments such as behavioral nicotine replacement therapy (NRT), pharmacological treatment have been effective in the short term, the long-term relapse rates are high. The percentages of relapse are between 95% for the cold turkey method and 75% for combined therapies of counseling and pharmacotherapy [1-3]. A systematic review of the effectiveness of smoking relapse prevention [4] indicates that the most effective long-term methods in preventing relapses are self-help materials. Different types of pharmacotherapy showed varied results from short-term to long-term effectiveness and behavioral interventions for relapse prevention appeared effective in the short-term only. The skills approach to behavioral intervention has been widely studied as a method with promising results [5]. Nevertheless, there is no strong evidence to support any specific behavioral intervention as being most helpful to avoid relapses after quitting smoking and there is little research available regarding other behavioral approaches [6]. The latest efforts to develop a taxonomy of behavior change techniques, used in interventions in general [7] and more specificly in smoking cessation interventions [8-10], are expected to help develop stronger evidence in future research in this field.

Exercise has recently been incorporated as a smoking cessation aid into existing programs with promising results. In general, studies examining the effects of exercise on variables related to smoking cessation have focused on either the long-term effects after long interventions or on the acute effects of exercise on smoking-related variables. A recent review [11] of exercise interventions for smoking cessation revealed mixed results. The heterogeneity of the studies reviewed did not allow credible conclusions to be drawn. They focused more on studies that provided data for long-term effects (ie, follow-up data collection at more than 6 months). Within that focus, they identified 15 trials, 3 of which showed significantly higher abstinence rates in a physically active group versus a control group at the end of treatment [12-14]. One of the studies also showed a significant benefit for exercise versus control on abstinence at the 3-month follow-up and a benefit for exercise at the 12-month follow-up [13].

The main reason for relapsing is the craving that smokers experience. Results on the effects of exercise on smoking-related variables have provided strong evidence that physical activity acutely reduces cigarette craving [15-17]. Fourteen reviewed studies that compared a bout of exercise with a passive condition or compared 2 intensities of exercise concluded that even relatively small doses of exercise should be recommended as an aid to managing cigarette cravings and withdrawal symptoms [15]. The results of 12 reviewed studies were similar, showing

that cigarette craving was reduced following exercise with a wide range of intensities, from isometric exercise and yoga to activities with heart rates as high as 80%-85% [16]. Using individual participants' data from 17 studies, participants' engagement in physical activity was compared to that of control group participants. The results showed that the effects of all primary studies were in the same direction, with physical activity groups showing a greater reduction in cravings compared with controls, implying strong evidence that physical activity acutely reduces cigarette craving [17].

Evidence of the positive effects of exercise on acute reduction of cravings from experimental laboratory-based studies is strong [15-18], but findings are limited by a lack of long follow-up and artificial settings. Therefore, there is a need to start experimenting with interventions in real-life situations. One effort in this direction is a recent study that used a lab-based scenario with high ecological validity to show that an acute bout of exercise can reduce cravings following concurrent stressors [19]. Similar attempts to collect data from real life for smoking and exercise behavior using ecological momentary assessment methods (EMAs) have also been observed in the recent literature [20-21]. However, the investigation of the effects of short bouts of exercise as a means to acutely manage cravings in real life and the long-term effects of this method on relapse rates has not yet been the focus of any study. Our approach is similar to EMA methods in that it offers real-time data, but it differs in that entries are self-initiated and in how the app also acts as an intervention by offering suggestions to overcome craving and supportive motivation messages. The growing use of mobile technology may provide some valuable tools to move from explanatory randomized control trials that test the acute efficacy of exercise on abstinent smokers under highly controlled conditions to pragmatic randomized control trials that test the acute effectiveness of exercise on quitters under real-life conditions.

Mobile technologies are a means for providing individual-level support to health care users and a promising platform for health interventions [22]. Behavioral intervention technologies offer promising opportunities to expand psychological practice [23]. Several mobile health interventions have been designed to increase healthy behavior (eg, to promote smoking cessation or increase activity levels) and are also cost effective [24]. A review of mobile phone-based interventions for smoking cessation revealed only 4 trials: 2 using SMS text messages and 2 using the Internet and mobile phones. The trials were heterogeneous. However, when the data from both programs were pooled, they found statistically significant increases in both short- and long-term self-reported quitting [25]. A more recent systematic review [26] concluded that SMS-based smoking cessation interventions more than doubled



biochemically verified smoking cessation at 6 months. Moreover, the self-help methods have been indicated in previous literature as effective for long-term effects [4] and the use of mobile phone applications as a self-help method sounds promising.

Therefore, a mobile phone application has been developed for the needs of this study. The aim of the app is to support quitters in managing their cigarette cravings and abstaining over the long term by using exercise as the main behavioral substitution strategy. The mHealth app called "Physical over Smoking (Ph.o.S)" includes a data collection mechanism to collect real-time data regarding relapses. The Ph.o.S app was developed based on evidence-based practices for relapse prevention after smoking cessation. Following that, a trial has been designed to test the effectiveness of the mHealth app.

Trial Aim

The aim of this study is to present the protocol of a study that assesses the effectiveness of the Ph.o.S app, which helps abstaining users to manage their cigarette cravings. The study will examine the quit rates of abstaining users of the app versus the quit rates of a comparator group for a 6-month period after quitting smoking. The trial's main hypothesis is that users of the Ph.o.S app will have higher 7-day point prevalence abstinence rates during the follow-up measures in comparison to the comparator group (trial registration number ISRCTN55259451).

Four additional hypotheses have been proposed:

- 1. Users of the Ph.o.S app will have fewer self-reported relapses during the follow-up measures than the comparator group will.
- 2. Users of the Ph.o.S app will report higher self-efficacy from being aware of experiencing cravings than the comparator group will.
- Users of the Ph.o.S app will report higher self-efficacy in managing cravings in relapse situations than the comparator group will.
- Users of the Ph.o.S app will report a higher power of control to manage cravings in everyday situations than the comparator group will.

Trial Design

This study is a 2-armed randomized clinical trial. Participants identified as eligible and who give their consent to participate will receive a smoking cessation program consisting of 3 group sessions (once per week). After the quit day, participants will be randomly assigned to 2 groups. Both groups will have a separate fourth session where they will receive training on relapse prevention and a plan to cope with cravings. The intervention group will receive an additional short training session on how to use the Ph.o.S app as an additional support tool whenever they experience cravings in their everyday life during the follow-up period. Preintervention, postintervention, and 6-month follow-up assessments will be conducted. Table 1 displays an overview of the study's timeline and the schedule of enrollment, interventions, and assessments. Multimedia Appendix 1 displays the detailed measurement time points for each group.

Table 1. Study timeline: overview of schedule of enrollment, interventions, and assessments.

Timeline points	Schedule					
	Screening for eligibility	Intervention: quit smoking (3 sessions)	Quit day: allocation	Intervention: manage cravings (4th session)	Follow-up assessment	
- <i>t</i> ₃	X		•			
-t ₂		X				
-t ₁		X				
t_0			X			
<i>t</i> ₁				X		
t_2 (3 days after)					X	
t_3 (1 weeks after)					X	
t_4 (2 weeks after)					X	
t_5 (3 weeks after)					X	
t_6 (4 weeks after)					X	
t_7 (12 weeks after)					X	
t ₈ (24 weeks after)					X	



Methods

Study Setting

The study setting is the Jyväskylä Community Primary Health Care Center in Central Finland.

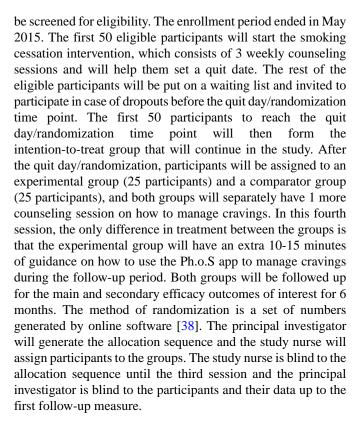
Eligibility Criteria

All interested participants are screened for eligibility by completing a short battery of questions online. Noneligible participants are advised to contact their doctor or nurse for help. Participants are adults (between the ages of 18 and 65) who have been smokers for at least 1 year and who smoke more than 10 cigarettes per day. (Those who use snus only are excluded.) They should have no other addictions (ie, alcohol, prescription drugs, or illegal drugs) according to the behavioral screening tool NIDA Quick Screen V1.0 [27]. Eligible participants should be addicted to nicotine, with a score of more than 4 out of 10 on the Tobacco Dependence Screener (TDS) [28]. TDS is a 10-item self-report questionnaire, and it generates a continuous dependence score. It demonstrates acceptable reliability in different samples as well as validity because it has a high association with smoking heaviness measures (eg, number of cigarettes smoked per day, carbon monoxide levels) and years of smoking [28-29]. Participants should have a strong motivation to quit and score more than 3 out of 7 on the Motivation to Stop Smoking Scale (MTSS) [30]. The MTSS is a single-item scale assessing an individual's motivation to quit smoking, combining aspects of desire and intention to quit. Scores range from 1 (I don't want to stop smoking) to 7 (I really want to stop smoking and intend to in the next month). Participants are also screened for active psychological distress by completing the 12-item General Health Questionnaire [31] and those scoring more than 20 out of 36 are excluded [32,33] because they have lower quit rates [34,35]. Participants are screened for health risks if they increase their physical activity by completing the Physical Activity Readiness Questionnaire [36]. (Those answering yes to any question will be excluded.) Nevertheless, participants who were able to provide permission to exercise from their doctor were accepted to the program. For example, if their blood pressure, heart condition, or bone or joint problem is well controlled with drugs and their doctor says it is safe to exercise.

Finally, the Gold Standard Monitoring Form used by the National Health Service in the United Kingdom is completed for each participant [37]. The form records useful information regarding participants' personal details, information about the type of intervention, any pharmacological support (eg, NRT, varenicline), use of other nicotine products (eg, snus), and the outcome. Participants currently trying to quit or taking a smoking cessation medication (eg, NRT, wellbutrin, or varenicline) or receiving any other form of treatment (eg, Web-based, app-based, or other) are not excluded as long as they agree to follow our methods.

Recruitment, Randomization, and Allocation

Recruitment will occur through referrals from the health care units in the Jyväskylä area as well as via the Web pages of Central Finland Respiratory Association, the City of Jyväskylä, Radio Jyväskylä, and Yle News. All interested participants will



Interventions

Smoking Cessation and Relapse Prevention Interventions

The presentation of the smoking cessation intervention content has been based mainly on the taxonomy of behavior change techniques in interventions [7] and the taxonomy of behavior change techniques used as support for smoking cessation [39]. The theoretical frameworks that the techniques are based on are control theory [40], the social-cognitive theory [41], the theory of planned behavior [42], and the motivational interviewing technique [43]. During the first session, baseline data are collected and then a group or individual motivational interview session takes place for about an hour, aiming to motivate participants to take further responsibility for making important health-related behavior changes (ie, to gradually decrease smoking and be more physically active). During the second session, participants discuss the barriers for behavior change and they brainstorm facilitators to apply. In the third session they set specific goals and make plans for behavior change. In this meeting, participants also set a quit day and they get training on the use of pedometers. The 3 sessions are scheduled weekly. The intervention is a shorter version of a previously effective intervention named "No more smoking! It's time for physical activity" [44-45]. Multimedia Appendix 2 contains a more detailed overview of the contents of the intervention used to help participants quit smoking.

All sessions are delivered by the study nurse, who has previous experience with counseling smokers to quit. Multimedia Appendix 3 presents the content of the fourth session that covers relapse prevention, which is held for the participants within 1 week after their quit day. The aim of this fourth session is to help participants develop a cravings management plan to prevent relapses. Similarly, the presentation of the fourth session's



content has been based on the taxonomy of behavior change techniques used as support for smoking cessation [39] and in general interventions [7]. The theoretical frameworks that the techniques are grounded in are the relapse prevention model [46,47], control theory [40], social-cognitive theory [41], and the theory of planned behavior [42].

Database and Data Collection Mechanism of the Ph.o.S App

The mHealth mobile phone application, Ph.o.S, and its data collection mechanism was developed by a software designer affiliated with the University of Jyvaskyla, as a project researcher at Agora Center. Additional support for the development was provided for graphic design and user interface design by 2 students from the IT department. Table 2 presents examples of the database contents by category (eg, introductory messages, physical activities, and motivational messages). The database contents are based on the relapse prevention model [46,47] and the behavior change techniques for smoking cessation via text-messaging intervention [10]. Additionally, the Ph.o.S app was designed according to the principles of persuasive systems design [48]. For example, the principles of [49], personalization, suggestion, trustworthiness, and expertise have been used in the design of the application. The application database includes a pool of 57 introductory messages, 49 motivational messages, and 64 physical activities, all of which are coded to appear according to the users' profile and status. Introductory and motivational messages were reviewed by 3 experts on health and exercise psychology and physical activities by 2 experts on sport and exercise science. Multimedia Appendix 4 includes examples of screenshots of the sequence from a sample usage session.

During the fourth session, experimental group participants are instructed to use the application whenever they experience cigarette cravings and to give feedback for every use. As a result, data entries are self-initiated whenever participants use the app. The Ph.o.S. app is installed on participants' personal mobile phones, but if they do not have a mobile phone, then a device is provided by the study team. No incentives are provided to use the app or to complete data during the entire follow-up assessment period. When they need to, participants can use the app without an Internet connection. All information is uploaded to the server as soon as the device is connected. Participants' identification number and profile settings are entered when the Ph.o.S app is installed on their mobile phones and used for the first time. Profile settings include gender, age, weight, and height, days since quit date, the origin of the decision to quit, and heavy and moderate intensity physical activity history during a typical week (screenshot 1, Multimedia Appendix 4). After that, every time a user experiences a craving situation, specific information regarding mood (eg, positive, neutral, negative), place (eg, home, at work, outdoors), and social environment (eg, alone, not alone) are requested (screenshot 2, Multimedia Appendix 4). According to users' profile information and the situational status, a variety of animated physical activities, matched with introductory and motivational messages, are suggested. Physical activities were animated to model/demonstrate the suggested activities in a visual form (screenshot 3, see Multimedia Appendix 4). Each time the participant uses the app, he or she is asked to provide feedback on the effectiveness of the app to manage the craving. Answer options are the following: "Yes it worked," "No, but I'll manage," or "No, I relapsed" (screenshot 4, see Multimedia Appendix 4). Multimedia Appendix 5 shows the CONSORT checklist for this study.



Table 2. Ph.o.S app: examples of database content.

Category	Examples	Behavior change techniques	
Introductory messages	Researchers have found 70 poisonous chemicals in cigarettes which cause cancer. Stay healthy!	Provide information on consequences of behavior in general	
	Your shortness of breath when using stairs is much less now!	Provide information on consequences of behavior to the individual	
	Ex-smokers have less than two cravings a day. You can manage this craving!	Provide normative information about others' behavior	
	You are a good example to others every day you stay away from smoking!	Prompt identification as role model/position advocate	
	Is it worth giving up what you've worked so hard for? Definitely not!	Prompt anticipated regret	
	Walk proudly! You are doing an amazing job quitting!	Prompt rewards contingent on effort or progress toward behavior	
Physical activities	Walking: Walk and every 10 steps say: You can make it!	Behavioral substitution + Prompt self-talk	
	Brisk walking: Walk briskly and every 15 steps say: You can do this!	Behavioral substitution + Prompt self-talk	
	Stairs: Find a stairway to go up and down!	Behavioral substitution	
	Breathing: Inhale for a count of 4, then exhale for a count of 4.	Behavioral substitution	
	Tension release: Grab a ball and squeeze it with your right hand and then with your left hand.	Behavioral substitution	
	Stretching: Stretch your upper arms. Hold for 10 seconds.	Behavioral substitution	
	Balance: Balance on your right leg and then on your left leg for 5 seconds.	Behavioral substitution	
	Strength: Do as many push-ups as you can in a row.	Behavioral substitution	
	Isometric: Hold the superman position for 5 seconds.	Behavioral substitution	
	Dance: Listen to your favorite song and dance!	Behavioral substitution	
	Gardening, cleaning home physical activities: Do some housework!	Behavioral substitution	
Motivational messages	Pain is temporary. Quitting is forever!	Facilitate relapse prevention and coping	
	I can keep going!	Enhance self-regulation	
	Never be a slave to cigarettes again!	Motivation to remain abstinent	
	Do not go back! You are a permanent ex-smoker now!/You are a healthy ex-smoker!	Motivation to remain abstinent	
	Concentrate on your goal!	Maintain engagement	
	It's not the situation; it's your reaction to the situation!	Provide information on withdrawal symptoms	
	I want to feel like a winner, not miserable after 3 minutes!	Prompt anticipated regret	
	My actions are always within my control.	Self-regulation/self-control	

Participant Retention

To prevent missing data, an effort will be made to retain the participants in the trial for the follow-up data collection. However, participants who withdraw their consent will discontinue their participation in the study. Moreover, participants who attend less than 2 out of 3 sessions of the quit smoking intervention will be excluded from the final analysis. Participants who drop out of the trial or who are lost for

follow-up are considered to be smoking. The flow of the participants is presented in Figure 1.

The strategies for monitoring and improving adherence to intervention protocols include the following:

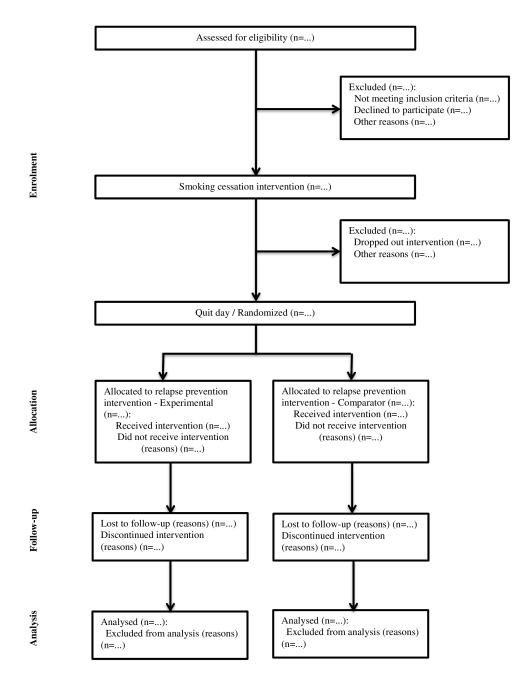
 Face-to-face adherence reminder. Study participants will be well informed during the first session about the expectations regarding study procedures before they sign the informed consent form. Moreover, a reminder about the expected participation during the follow-up measures



- takes place during the fourth session when they are asked about their preferred way of follow-up data collection (eg, telephone, mail, email or SMS).
- 2. Providing feedback about how well subjects adhere to protocol and achieve target goals whenever possible. During the follow-up period a short SMS or email message will be sent to all participants (ie, both experimental and comparator). The follow-up messages start with an acknowledgment of the participant's contribution to date (ie, how well they adhere to the protocol), followed by a motivational message that is individualized depending on their progress (ie, relapse or no relapse). Next, information on how to fill out the follow-up questionnaire is provided and, finally, the date of the next follow-up point is reported.
- 3. Monitoring adherence to the Ph.o.S app use and intervening when adherence problems emerge. In the experimental group, adherence is monitored by recording through the data collection mechanism of the Ph.o.S app. When participants do not use the Ph.o.S app for 1 week, they are asked, via SMS or email, to verify if they use the Ph.o.S app, to check if there is a technical problem, or if they have stopped using the Ph.o.S app. If they answer that they do not use the app, then they are sent a link to a short questionnaire in order to assess the reasons for discontinuing use of the app. Participants are considered dropouts when they do not respond to the invitation emails for measurement but not when they stop using the app.



Figure 1. Study flowchart: The diagram illustrates the flow of participants.



Results

Primary Efficacy Measure

Point prevalence abstinence (PPA) will be the primary outcome and the primary efficacy parameter for the study. The main outcome analyses are based on 7-day PPA (ie, reported abstinence of at least 7 days prior to each scheduled follow-up). PPA and prolonged abstinence are closely related and can be interconverted with moderate accuracy [50]. Self-reports of smoking behavior over the last 7 days are collected from participants at the fourth session (t_1) , 3 days after the fourth session day (t_2) , weekly after the fourth session day through week 4 (t_3-t_6) , and at weeks 12 (t_7) and 24 (t_8) after the fourth session day. Self-reported PPA at the t_1 and t_8 follow-ups are verified by saliva cotinine (with a cutoff value of 10 ng/mL) for stated abstinence using NicAlert saliva-cotinine tests [51]. The timeline follow-back for smoking is used to assess daily smoking intensity [52] in a small 1-week calendar form on paper to record how many cigarettes they smoked each day in the last 7 days.

Secondary Efficacy Measures

The secondary efficacy parameters for the study include the following measures:

- 1. The self-reported number of relapses, which is assessed through a single item asking participants to complete the number of relapses they had the last 7 days. Data are collected from participants at the fourth session (t_1), 3 days after t_1 (t_2), weekly from t_1 through week 4 (t_3 - t_6), and at weeks 12 (t_7) and 24 (t_8) after t_1 .
- 2. The self-reported number of cravings, which is assessed through a single item asking participants to complete the number of cravings they experienced in the last 7 days. Data are collected from participants at the fourth session (t_1) , 3 days after t_1 (t_2) , weekly from t_1 through week 4 (t_3-t_6) , and at weeks 12 (t_7) and 24 (t_8) after t_1 .
- 3. Self-efficacy on being aware of experienced cravings, which is assessed with the single item: "How well are you aware of your cigarette cravings?" Answers are given on a 10-point scale from 1 (very poorly) to 10 (very well). Data are collected from participants before the quit day (-t₂), at t₁, t₂, weekly from quit day at t₃-t₆, and at weeks t₇ and t₈.
- 4. Self-efficacy on managing cravings, which is assessed with the single item: "How well do you manage your cravings?" Answers are given on a 10-point scale from 1 (very poorly) to 10 (very well). Data are collected from participants at -t₂, t₁, t₂, weekly at t₃-t₆, and at weeks t₇ and t₈.
- 5. Power of control in managing cravings is assessed with 6 items. An example item is "If I am in a situation where I celebrate with my friends...," then, the answer for the experimental group is "It will be more difficult to use Ph.o.S. app to control my craving for tobacco," and for the comparator group is "It will be more difficult to do something to control my craving for tobacco." Answers are given on a 7-point scale from 1 (totally agree) to 7 (totally disagree). The other items present similar tempting

situations like when participants are stressed or angry. Data are collected from participants before the quit day at $-t_2$ and $-t_1$ and after t_1 at weeks t_2 , t_6 , t_7 , and t_8 .

Additional Measures

Additional measures of mainly psychological variables will be collected in order to use them as possible explanatory variables of the primary or secondary efficacy measures. Moreover, usability, fidelity, and data extracted from the phone database will be collected for validation purposes.

- Physical activity behavior. Self-reported data regarding participants' current physical activity behavior as recorded with the International Physical Ativity Questionaire (IPAQ) [53] will be collected at -t2 and -t1 and at weeks t7 and t8. Self-reported physical activity behavior through self-reports, before the quit day at -t2 and -t1, will be verified by measuring their step counts (via pedometer Omron HJ-152) the last week before measurement day. IPAQ records the physical activity of 4 intensity levels for the last 7 days: (1) vigorous-intensity activities such as aerobics, (2) moderate-intensity activities such as leisure cycling, (3) walking, and (4) sitting.
- 2. Relapse situation efficacy as recorded with the Relapse Situation Efficacy Questionnaire (RSEQ) [54] will be assessed before the quit day at -t₂ and -t₁. RSEQ consists of 75 simple items assessing participants' confidence in their ability to resist the temptation to smoke in a wide variety of contexts. A 4-point response scale is used from 1(not at all confident) to 4 (extremely confident).
- Attitude toward, intention to, and perceived behavioral control of increasing physical activity behavior will be measured through a self-reported questionnaire before and after quit day at $-t_2$ and t_1 . Similarly, attitude toward, intention to, and perceived behavioral control of quitting smoking will be measured before quit day at $-t_2$. Likewise, attitude toward, intention to, and perceived behavioral control of craving management will be measured during the fourth session at t_1 . Attitude toward all 3 behaviors (ie, increasing physical activity, quitting smoking, and managing cravings) is assessed with 6 items using a 7-point semantic differential scale (ranging from -3 to +3): "To (behavior) in the following month will for me be...": good-bad, unpleasant-pleasant, wise-silly, easy-difficult, healthy-unhealthy, important-not important. Similarly, intention is measured with 3 items: "In the following month...": (1) "I intend to (behavior)," (2) "I will try to (behavior)," (3) "I plan to (behavior)." Answers are given on a 7-point scale ranging from 1 (very likely) to 7 (very unlikely). Correspondingly, perceived behavioral control is measured with 4 items, for example: "For me to (behavior) in the next month is...," and rated on a 7-point scale, with participants answering from 1 (easy) to 7 (difficult).
- 4. Usability of the Ph.o.S app for the experimental group only will be collected through the System Usability Scale (SUS) self-reported questionnaire [55] 1 week (t₃) and 1 month (t₆) after participants have started using it. SUS is a 10-item



scale giving a global view of subjective assessments of usability. Answers are given on a 5-point scale from 1 (strongly agree) to 5 (strongly disagree). Moreover, a follow-up qualitative assessment when the user stops using the app is performed in order to determine the reasons for discontinuation and possible other means they use to manage cravings effectively.

- 5. All participants are asked fidelity check questions during the follow-up measure at t₂, t₃, t₆, t₇, and t₈. Questions are related to additional help (eg, pharmacological, mHealth apps) used to manage cigarette cravings. Additional questions for the experimental group are related to the ways they use the Ph.o.S app.
- 6. Information from the Ph.o.S app is also collected constantly during the follow-up period for the experimental group from the time they start using it (t_2 - t_8). Data, such as frequency of use and frequency of successful and unsuccessful efforts to manage craving through the suggested solutions, will be extracted and used to verify the corresponding self-reported questions. Additional data will be extracted for descriptive purposes.

Data Collection Procedure

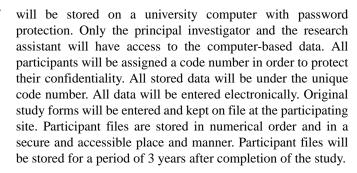
Screening data at time point $-t_3$ will be collected via an online questionnaire to determine eligibility for all participants who respond via the various recruitment strategies. The questionnaire consists of a short overview of the aim of the study and questions regarding the person's addictions, quitting history, willingness to quit, general health, and readiness for physical activity. The website used to assess eligible participants is a safe and secure site called Fluid Surveys. People who are eligible, based on the online assessment, receive a follow-up telephone call from the study nurse to verify eligibility and will be invited to come to the health center to complete the consent to participate and the baseline measures.

Baseline data and behavioral and psychological self-reported data at time points $-t_2$, $-t_1$, and t_1 will be collected during the first, third, and fourth sessions of the smoking cessation intervention in a paper-and-pencil format, administered by the study nurse in a quiet area of the unit. Follow-up data at all follow-up time points (t_2 - t_8) will be collected via online questionnaires after an invitation from the research assistant to participants, via email or SMS, to complete the questionnaires. In addition, data from the phone app users (experimental group only) will be collected during the follow-up period. Users' phone data will be uploaded daily to a secure university server reserved for this purpose.

Once participants have participated in the final meeting, the researchers will make every reasonable effort to follow the participant for the entire follow-up period of 6 months. Participants may, however, withdraw from the study for any reason at any time. However, early discontinuation of Ph.o.S app for any reason is not a reason for exclusion from the study.

Data Management

The University of Jyväskylä is responsible for storing and protecting the research data. The research registry is kept at the University of Jyväskylä in a locked cabinet. All electronic data



Statistical Methods

Generalized linear mixed models will be used to examine differences between the groups on the dichotomous primary outcome variable: abstinent versus smoker status at the 6-month follow-up time point (ie, t_8). The differences at all follow-up time points will also be examined, but the 6-month follow-up is considered to be the primary focus. Descriptive statistics will be used to report process data. Any covariates identified in the preliminary analyses will be added to the model. Linear mixed models will be used to analyze the secondary efficacy measures for data that are normally distributed or are approximate to a normal distribution (via data transformations). For count variables, a generalized Poisson mixed model will be applied. Alternatively, we will use nonparametric tests by time point separately.

Finally, 3 separate logistic regressions on the primary dichotomous outcome (abstinent-smoker) will be performed using the theory of planned behavior (TPB) constructs of quit smoking behavior and increased physical activity behavior at the $-t_2$ time point and the TPB constructs of manage cravings behavior at the t_1 time point as predictors. Linear regressions for the continuous variables of the secondary efficacy outcomes will be used to test the predictive ability of all TPB constructs. All analyses will be conducted using intent-to-treat principles with participants remaining in their originally assigned groups after randomization regardless of adherence or protocol deviation. This is done to increase the likelihood that group differences are due to the intervention and unaffected by biases that lead to an overestimation of the intervention effect [56].

Power

We determined the power for our primary hypothesis, which stated that the 7-day PPA at the 6-month follow-up would be higher in the experimental group than in the comparator group. In order to detect a difference of 10% in quit rates between the experimental and comparator groups, with an expected quit rate of 25% in the comparator group, the study would require, at 80% power with a two-sided p value of 0.05, a sample size of 326 participants. Given the budget and time limitations as well as the location (eg, a small city in a sparsely populated area, which makes recruitment a challenge), a sample size of 50 has been set by the research group as a more realistic number when taking into account the available resources. Given the sample size of 50 participants equally assigned to the groups, we calculated the smallest PPA that we could detect with power greater than 0.80. Assuming that the abstinence in the comparator group will be 25% [1-3], power analysis through



online calculations [57] indicate that we will be able to detect a significant difference between the experimental and comparator groups with power greater than 0.80 if the PPA in the experimental group is 59% or higher. The percentage of 59% required to obtain statistical power is considered to be very high. At the end of the study we will re-estimate the power of the final percentage differences between groups in the effectiveness report, depending on the exact final sample size as well. Nevertheless, the sample size is considered as an a priori limitation to the study.

Ethics and Dissemination

Ethics approval has been obtained from the Ethics Committee of the Central Finland Health Care District (Keski-Suomen Sairaanhoitopiirin Eettinen Toimikunta).

Consent

All eligible participants are given a copy of the information sheet and informed consent form to read. The information sheet provides a summary of the research study and the informed consent document states what the individual is about to participate in, the individual's rights as a research participant, and information about confidentiality. The study nurse explains all aspects of the study and answers all of the participant's questions regarding the study. If the person chooses to participate in the study, that person will be asked to sign the informed consent form. No study procedure is performed prior to signing the informed consent form. Subjects who refuse to participate or who withdraw from the study are treated without prejudice. The reason for refusal or withdrawal will be noted on the form if reported.

Confidentiality

All study-related information will be stored securely at the study site under a coded identification number in order to maintain participant confidentiality. All records that contain names or other personal identifiers, such as screening data for eligibility and informed consent forms, will be stored separately from study records identified by code number. All local databases are secured with password-protected access systems. Forms, lists, logbooks, appointment books, and any other listings that link participant identification numbers to other identifying information will be stored in a separate, locked file in an area with limited access. Participants' study information will not be disclosed to third parties.

Discussion

This trial and its findings will contribute to the evidence available to inform the development and delivery of relapse prevention on smoking cessation treatment. The primary objective of the study is to contribute to the literature calling for the development of mHealth applications that support individuals in remaining abstinent after they quit smoking. The overall implementation of the project can have an impact on participants' motivation to initiate and adhere to physical activity. Increasing physical activity can reduce health-risk factors and improve self-esteem as well as quality of life. The use of the Ph.o.S app is not restricted to any specific place, time, situation, or quitting method and it is free to use. It can also contribute to the reduction of health care costs. In addition to the impact on public health, the project will have a significant contribution to future research on how physical activity affects cigarette cravings in real-life situations and will offer the potential to improve the understanding of the mechanisms that underlie these effects. Nevertheless, the relatively small sample size due to time and budget limitations, as well as the recruitment and engagement difficulties that are common with smokers in clinical trials [58], is a threat to the power of the trial.

Trial Status

Recruitment for this project commenced in December 2014 and proceeded until May 2015. Follow-up data collection has commenced and will be completed by the end of December 2015.

Acknowledgments

We gratefully acknowledge the support from JYTE. The study is funded by the Finnish National Institute for Health & Welfare (Terveyden ja Hyvinvoinnin Laitos).

Authors' Contributions

MH, MV, TL, TK, and KK conceived of the original idea for the trial and also sought and obtained funding. MH, HT, MV, TL, TK, and RH wrote the study protocol. This protocol paper was written by MH with input from all co-authors. HT manages the day-to-day running of the trial, including all participant follow-ups. RH will undertake all data analyses. All authors read and approved the final manuscript.

Conflicts of Interest

None declared.

Multimedia Appendix 1

Study timeline: Schedule of enrollment, interventions, and assessments.

[DOC File, 27KB-Multimedia Appendix 1]



Multimedia Appendix 2

Overview of the smoking cessation interventions content (Sessions 1, 2, and 3).

[DOC File, 18KB-Multimedia Appendix 2]

Multimedia Appendix 3

Overview of the relapse prevention intervention content (Session 4).

[DOC File, 19KB-Multimedia Appendix 3]

Multimedia Appendix 4

Ph.o.S. flow: Examples of screenshots.

[PNG File, 330KB-Multimedia Appendix 4]

Multimedia Appendix 5

CONSORT Checklist form.

[PDF File, 1MB-Multimedia Appendix 5]

References

- 1. Hughes JR, Keely J, Naud S. Shape of the relapse curve and long-term abstinence among untreated smokers. Addiction 2004 Jan;99(1):29-38 [FREE Full text] [Medline: 14678060]
- 2. Fiore M, Jaen C, Baker T. Treating Tobacco Use and Dependence: 2008 Update. In: http://www.ncbi.nlm.nih.gov/books/NBK63952/. Rockville, MD: U.S. Department of Health and Human Services. Public Health Service: 2008.
- 3. Ferguson J, Bauld L, Chesterman J, Judge K. The English smoking treatment services: one-year outcomes. Addiction 2005 Apr;100 Suppl 2:59-69. [doi: 10.1111/j.1360-0443.2005.01028.x] [Medline: 15755262]
- 4. Agboola S, McNeill A, Coleman T, Leonardi BJ. A systematic review of the effectiveness of smoking relapse prevention interventions for abstinent smokers. Addiction 2010 Aug;105(8):1362-1380. [doi: 10.1111/j.1360-0443.2010.02996.x] [Medline: 20653619]
- 5. Donovan DG, editor. Relapse Prevention, Second Edition: Maintenance Strategies in the Treatment of Addictive Behaviors. New York: The Guilford Press; 2007.
- 6. Hajek P, Stead LF, West R, Jarvis M, Lancaster T. Relapse prevention interventions for smoking cessation. Cochrane Database Syst Rev 2009(1):CD003999. [doi: 10.1002/14651858.CD003999.pub3] [Medline: 19160228]
- 7. Abraham C, Michie S. A taxonomy of behavior change techniques used in interventions. Health Psychol 2008 May;27(3):379-387. [doi: 10.1037/0278-6133.27.3.379] [Medline: 18624603]
- 8. Michie S, Churchill S, West R. Identifying evidence-based competences required to deliver behavioural support for smoking cessation. Ann Behav Med 2011 Feb;41(1):59-70. [doi: 10.1007/s12160-010-9235-z] [Medline: 20936389]
- 9. West R, Evans A, Michie S. Behavior change techniques used in group-based behavioral support by the English stop-smoking services and preliminary assessment of association with short-term quit outcomes. Nicotine Tob Res 2011 Dec;13(12):1316-1320. [doi: 10.1093/ntr/ntr120] [Medline: 21742650]
- 10. Michie S, Free C, West R. Characterising the 'Txt2Stop' Smoking Cessation Text Messaging Intervention in Terms of Behaviour Change Techniques. J. Smok Cessat 2012 Aug 1;7(01):55-60. [doi: 10.1017/jsc.2012.12]
- 11. Ussher M, Taylor A, Faulkner G. Exercise interventions for smoking cessation. Cochrane Database Syst Rev 2012;1:CD002295. [doi: 10.1002/14651858.CD002295.pub4] [Medline: 22258948]
- 12. Marcus BH, Albrecht AE, Niaura RS, Abrams DB, Thompson PD. Usefulness of physical exercise for maintaining smoking cessation in women. Am J Cardiol 1991 Aug 1;68(4):406-407. [Medline: 1858687]
- 13. Marcus BH, Albrecht AE, King TK, Parisi AF, Pinto BM, Roberts M, et al. The efficacy of exercise as an aid for smoking cessation in women: a randomized controlled trial. Arch Intern Med 1999 Jun 14;159(11):1229-1234. [Medline: 10371231]
- 14. Martin JE, Calfas KJ, Patten CA, Polarek M, Hofstetter CR, Noto J, et al. Prospective evaluation of three smoking interventions in 205 recovering alcoholics: one-year results of Project SCRAP-Tobacco. J Consult Clin Psychol 1997 Feb;65(1):190-194. [Medline: 9103749]
- 15. Taylor AH, Ussher MH, Faulkner G. The acute effects of exercise on cigarette cravings, withdrawal symptoms, affect and smoking behaviour: a systematic review. Addiction 2007 Apr;102(4):534-543. [doi: 10.1111/j.1360-0443.2006.01739.x] [Medline: 17286639]



- 16. Roberts V, Maddison R, Simpson C, Bullen C, Prapavessis H. The acute effects of exercise on cigarette cravings, withdrawal symptoms, affect, and smoking behaviour: systematic review update and meta-analysis. Psychopharmacology (Berl) 2012 Jul;222(1):1-15. [doi: 10.1007/s00213-012-2731-z] [Medline: 22585034]
- 17. Haasova M, Warren FC, Ussher M, Janse Van Rensburg K, Faulkner G, Cropley M, et al. The acute effects of physical activity on cigarette cravings: exploration of potential moderators, mediators and physical activity attributes using individual participant data (IPD) meta-analyses. Psychopharmacology (Berl) 2014 Apr;231(7):1267-1275. [doi: 10.1007/s00213-014-3450-4] [Medline: 24522330]
- 18. Glass TW, Maher CG. Physical activity reduces cigarette cravings. Br J Sports Med 2014 Aug;48(16):1263-1264. [doi: 10.1136/bjsports-2013-092525] [Medline: 23709520]
- 19. Fong AJ, De JS, Bray SR, Prapavessis H. Effect of exercise on cigarette cravings and ad libitum smoking following concurrent stressors. Addict Behav 2014 Oct;39(10):1516-1521. [doi: 10.1016/j.addbeh.2014.05.027] [Medline: 24971700]
- 20. Williams DM, Ussher M, Dunsiger S, Miranda R, Gwaltney CJ, Monti PM, et al. Overcoming limitations in previous research on exercise as a smoking cessation treatment: rationale and design of the "Quit for Health" trial. Contemp Clin Trials 2013;37(1):33-42 [FREE Full text] [doi: 10.1016/j.cct.2013.11.005] [Medline: 24246818]
- 21. Berkman ET, Falk EB, Lieberman MD. In the trenches of real-world self-control: neural correlates of breaking the link between craving and smoking. Psychol Sci 2011 Apr;22(4):498-506 [FREE Full text] [doi: 10.1177/0956797611400918] [Medline: 21378368]
- 22. Klasnja P, Pratt W. Healthcare in the pocket: mapping the space of mobile-phone health interventions. J Biomed Inform 2012 Feb;45(1):184-198 [FREE Full text] [doi: 10.1016/j.jbi.2011.08.017] [Medline: 21925288]
- 23. Schueller SM, Munoz RF, Mohr DC. Realizing the Potential of Behavioral Intervention Technologies. Current Directions in Psychological Science 2013 Dec 03;22(6):478-483. [doi: 10.1177/0963721413495872]
- 24. Guerriero C, Cairns J, Roberts I, Rodgers A, Whittaker R, Free C. The cost-effectiveness of smoking cessation support delivered by mobile phone text messaging: Txt2stop. Eur J Health Econ 2013 Oct;14(5):789-797 [FREE Full text] [doi: 10.1007/s10198-012-0424-5] [Medline: 22961230]
- 25. Whittaker R, McRobbie H, Bullen C, Borland R, Rodgers A, Gu Y. Mobile phone-based interventions for smoking cessation. Cochrane Database Syst Rev 2012;11:CD006611. [doi: 10.1002/14651858.CD006611.pub3] [Medline: 23152238]
- 26. Free C, Phillips G, Galli L, Watson L, Felix L, Edwards P, et al. The effectiveness of mobile-health technology-based health behaviour change or disease management interventions for health care consumers: a systematic review. PLoS Med 2013;10(1):e1001362 [FREE Full text] [doi: 10.1371/journal.pmed.1001362] [Medline: 23349621]
- 27. National Institute on Drug Abuse. National Institute on Drug Abuse Web site.: National Institute of drug abuse Resource guide: Screening for drug use in general medical settings URL: http://www.drugabuse.gov/sites/default/files/pdf/nmassist.pdf [accessed 2015-10-14] [WebCite Cache ID 6cGjn9iRt]
- 28. Kawakami N, Takatsuka N, Inaba S, Shimizu H. Development of a screening questionnaire for tobacco/nicotine dependence according to ICD-10, DSM-III-R, and DSM-IV. Addict Behav 1999;24(2):155-166. [Medline: 10336098]
- 29. Piper ME, McCarthy DE, Bolt DM, Smith SS, Lerman C, Benowitz N, et al. Assessing dimensions of nicotine dependence: an evaluation of the Nicotine Dependence Syndrome Scale (NDSS) and the Wisconsin Inventory of Smoking Dependence Motives (WISDM). Nicotine Tob Res 2008 Jun;10(6):1009-1020 [FREE Full text] [doi: 10.1080/14622200802097563] [Medline: 18584464]
- 30. Kotz D, Brown J, West R. Predictive validity of the Motivation To Stop Scale (MTSS): a single-item measure of motivation to stop smoking. Drug Alcohol Depend 2013 Feb 1;128(1-2):15-19 [FREE Full text] [doi: 10.1016/j.drugalcdep.2012.07.012] [Medline: 22943961]
- 31. Goldberg D, Williams P. A user's guide to the General Health Questionnaire. Windsor, UK: NFER-Nelson; 1988.
- 32. Holt J, Del MC. Psychological distress among GPs--who is at risk and how best to reach them? Aust Fam Physician 2005 Jul;34(7):599-602 [FREE Full text] [Medline: 15999174]
- 33. Work and Health. General Health Questionnaire Scoring URL: http://unhealthywork.org/wp-content/uploads/2012 Practice Questionnaire Directions and Scoring.pdf [accessed 2015-10-14] [WebCite Cache ID 6cH08G5qZ]
- 34. van der Deen Frederieke S, Carter KN, Wilson N, Collings S. The association between failed quit attempts and increased levels of psychological distress in smokers in a large New Zealand cohort. BMC Public Health 2011;11:598 [FREE Full text] [doi: 10.1186/1471-2458-11-598] [Medline: 21798059]
- 35. Cosci F, Pistelli F, Lazzarini N, Carrozzi L. Nicotine dependence and psychological distress: outcomes and clinical implications in smoking cessation. Psychol Res Behav Manag 2011;4:119-128 [FREE Full text] [doi: 10.2147/PRBM.S14243] [Medline: 22114542]
- 36. Shephard RJ. PAR-Q, Canadian Home Fitness Test and exercise screening alternatives. Sports Med 1988 Mar;5(3):185-195. [Medline: 3368685]
- 37. GOLD STANDARD MONITORING FORM. URL: http://www.ncsct.co.uk/usr/pub/SSS%20GSMF%20form%20v3.pdf [accessed 2015-10-14] [WebCite Cache ID 6cGsJGIgm]
- 38. Research randomizer. URL: https://www.randomizer.org/ [accessed 2015-10-14] [WebCite Cache ID 6cGID5rTI]



- 39. Michie S, Hyder N, Walia A, West R. Development of a taxonomy of behaviour change techniques used in individual behavioural support for smoking cessation. Addict Behav 2011 Apr;36(4):315-319. [doi: 10.1016/j.addbeh.2010.11.016] [Medline: 21215528]
- 40. Carver CS, Scheier MF. Control theory: a useful conceptual framework for personality-social, clinical, and health psychology. Psychol Bull 1982 Jul;92(1):111-135. [Medline: 7134324]
- 41. Bandura A. Self-efficacy: The exercise of control. In: Self-efficacy: the exercise of control. New York: W.H. Freeman; 1997.
- 42. Ajzen I. The theory of planned behavior. Organizational Behavior and Human Decision Processes 1991 Dec;50(2):179-211. [doi: 10.1016/0749-5978(91)90020-T]
- 43. Miller WR, Rollnick S. Motivational interviewing: Preparing people to change addictive behavior. In: Motivational interviewing: preparing people to change addictive behavior. New York: Guilford Press; 1991.
- 44. Hassandra M, Kofou G, Zourbanos N, Gratsani S, Zisi V, Theodorakis Y. Initial evaluation of a smoking cessation program incorporating physical activity promotion to Greek adults in antismoking clinics. Eval Health Prof 2012 Sep;35(3):323-330. [doi: 10.1177/0163278712445202] [Medline: 22582342]
- 45. Hassandra M, Zourbanos N, Kofou G, Gourgoulianis K, Theodorakis Y. Process and outcome evaluation of the "No more smoking! It's time for physical activity" program. Journal of Sport and Health Science 2013 Dec;2(4):242-248. [doi: 10.1016/j.jshs.2013.06.001]
- 46. Hendershot CS, Witkiewitz K, George WH, Marlatt GA. Relapse prevention for addictive behaviors. Subst Abuse Treat Prev Policy 2011;6:17 [FREE Full text] [doi: 10.1186/1747-597X-6-17] [Medline: 21771314]
- 47. Larimer ME, Palmer RS, Marlatt GA. Relapse prevention. An overview of Marlatt's cognitive-behavioral model. Alcohol Res Health 1999;23(2):151-160. [Medline: 10890810]
- 48. Oinas-Kukkonen H, Harjumaa M. Persuasive systems design: key issues, process model, and system features. Commun Assoc Inf Syst 2009;24(1) [FREE Full text]
- 49. Hawkins RP, Kreuter M, Resnicow K, Fishbein M, Dijkstra A. Understanding tailoring in communicating about health. Health Educ Res 2008 Jun;23(3):454-466 [FREE Full text] [doi: 10.1093/her/cyn004] [Medline: 18349033]
- 50. Hughes JR, Carpenter MJ, Naud S. Do point prevalence and prolonged abstinence measures produce similar results in smoking cessation studies? A systematic review. Nicotine Tob Res 2010 Jul;12(7):756-762 [FREE Full text] [doi: 10.1093/ntr/ntq078] [Medline: 20504946]
- 51. Cooke F, Bullen C, Whittaker R, McRobbie H, Chen M, Walker N. Diagnostic accuracy of NicAlert cotinine test strips in saliva for verifying smoking status. Nicotine Tob Res 2008 Apr;10(4):607-612. [doi: 10.1080/14622200801978680] [Medline: 18418783]
- 52. Sobell L, Sobell M. Timeline followback: A technique for assessing self-reported ethanol consumption. In: Allen J, Litten RZ. eds. Measuring Alcohol Consumption: Psychosocial and Biological Methods. Totowa, NJ: Humana Press; 1992:41-72.
- 53. Craig CL, Marshall AL, Sjöström M, Bauman AE, Booth ML, Ainsworth BE, et al. International physical activity questionnaire: 12-country reliability and validity. Med Sci Sports Exerc 2003 Aug;35(8):1381-1395. [doi: 10.1249/01.MSS.0000078924.61453.FB] [Medline: 12900694]
- 54. Gwaltney CJ, Shiffman S, Norman GJ, Paty JA, Kassel JD, Gnys M, et al. Does smoking abstinence self-efficacy vary across situations? Identifying context-specificity within the Relapse Situation Efficacy Questionnaire. J Consult Clin Psychol 2001 Jun;69(3):516-527. [Medline: 11495181]
- 55. Brooke J. SUS: A Quick and Dirty Usability Scale. 1996. URL: http://cui.unige.ch/isi/icle-wiki/media/ipm:test-suschapt.pdf [accessed 2015-10-14] [WebCite Cache ID 6cGs6wGeu]
- 56. Pagoto SL, Kozak AT, John P, Bodenlos JS, Hedeker D, Spring B, et al. Intention-to-treat analyses in behavioral medicine randomized clinical trials. Int J Behav Med 2009;16(4):316-322. [doi: 10.1007/s12529-009-9039-3] [Medline: 19319693]
- 57. Power and Sample Size Calculators. URL: http://powerandsamplesize.com/Calculators/Compare-2-Proportions/2-Sample-Equality [accessed 2015-10-14] [WebCite Cache ID 6cGrxD13x]
- 58. Marcano Belisario José S, Bruggeling MN, Gunn LH, Brusamento S, Car J. Interventions for recruiting smokers into cessation programmes. Cochrane Database Syst Rev 2012;12:CD009187. [doi: 10.1002/14651858.CD009187.pub2] [Medline: 23235672]

Abbreviations

EMA: Ecological Momentary Assessment Methods **IPAQ:** International Physical Ativity Questionaire **MTSS:** Motivation to Stop Smoking Scale

NRT: nicotine replacement therapy Ph.o.S: Physical over Smoking app PPA: point prevalence abstinence

RSEQ: Relapse Situation Efficacy Questionnaire

TDS: Tobacco Dependence Screener



TPB: theory of planned behavior

Edited by G Eysenbach; submitted 01.05.15; peer-reviewed by A Soong, J Ferron; comments to author 16.07.15; revised version received 28.08.15; accepted 20.09.15; published 22.10.15

Please cite as:

Hassandra M, Lintunen T, Kettunen T, Vanhala M, Toivonen HM, Kinnunen K, Heikkinen R

Effectiveness of a Mobile Phone App for Adults That Uses Physical Activity as a Tool to Manage Cigarette Craving After Smoking Cessation: A Study Protocol for a Randomized Controlled Trial

JMIR Res Protoc 2015;4(4):e125

URL: http://www.researchprotocols.org/2015/4/e125/

doi: <u>10.2196/resprot.4600</u> PMID: <u>26494256</u>

©Mary Hassandra, Taru Lintunen, Tarja Kettunen, Mauno Vanhala, Hanna-Mari Toivonen, Kimmo Kinnunen, Risto Heikkinen. Originally published in JMIR Research Protocols (http://www.researchprotocols.org), 22.10.2015. This is an open-access article distributed under the terms of the Creative Commons Attribution License (http://creativecommons.org/licenses/by/2.0/), which permits unrestricted use, distribution, and reproduction in any medium, provided the original work, first published in JMIR Research Protocols, is properly cited. The complete bibliographic information, a link to the original publication on http://www.researchprotocols.org, as well as this copyright and license information must be included.

