Original Paper

South Asian Heart Risk Assessment (SAHARA): Randomized Controlled Trial Design and Pilot Study

Zainab Samaan^{1,2,3,4}, MBChB, MSc, PhD, MRCPsych; Karleen M Schulze⁴, MMath; Catherine Middleton⁵, PhD; Jane Irvine⁶, DPhil, CPsych; Phillip Joseph⁴, MD; Andrew Mente^{2,3,4}, PhD; Baiju R Shah⁷, MD, PhD; Guillaume Pare^{2,4,8}, MD, MSc; Dipika Desai^{2,4}, MSc; Sonia S Anand^{2,3,4,9}, MD, PhD, FRCPc; SAHARA Investigators²

Corresponding Author:

Sonia S Anand, MD, PhD, FRCPc Department of Medicine McMaster University MDCL-324 1200 Main Street W Hamilton, ON, L8N 3Z5 Canada

Phone: 1 905 525 9140 ext 21523

Fax: 1 905 296 5806

Email: anands@mcmaster.ca

Abstract

Background: People of South Asian origin suffer a high burden of premature myocardial infarction (MI). South Asians form a growing proportion of the Canadian population and preventive strategies to mitigate the risk of MI in this group are needed. Prior studies have shown that multimedia interventions are effective and feasible in inducing health behavior changes among the obese, smokers, and among those who are sedentary.

Objective: Among at-risk South Asians living in Canada, our objectives are to determine: (1) the feasibility of a culturally tailored multimedia intervention to induce positive behavioral changes associated with reduced MI risk factors, and (2) the effectiveness and acceptability of information communicated by individualized MI and genetic risk score (GRS) reports.

Methods: The South Asian HeArt Risk Assessment (SAHARA) pilot study enrolled 367 individuals of South Asian origin recruited from places of worship and community centers in Ontario, Canada. MI risk factors including the 9p21 genetic variant status were provided to all participants after the baseline visit. Participants were randomly allocated to receive a multimedia intervention or control. The intervention group selected health goals and received personalized health messages to promote adherence to their selected goals. After 6 months, all participants had their MI risk factors repeated. The methods and results of this study are reported based on the CONSORT-EHEALTH guidelines.

Results: The mean age of participants was 53.8 years (SD 11.4), 52.0% (191/367) were women, and 97.5% (358/367) were immigrants to Canada. The mean INTERHEART risk score was 13.0 (SD 5.8) and 73.3% (269/367) had one or two copies of the risk allele for the 9p21 genetic variant. Both the intervention and control groups made some progress in health behavior changes related to diet and physical activity over 6 months. Participants reported that their risk score reports motivated behavioral changes, although half of the participants could not recall their risk scores at the end of study evaluation. Some components of the multimedia intervention were not widely used such as logging onto the website to set new health goals, and participants requested having more personal interactions with the study team.



¹Department of Psychiatry and Behavioral Neurosciences, McMaster University, Hamilton, ON, Canada

²Population Genomics Program, Chanchlani Research Centre, McMaster University, Hamilton, ON, Canada

³Department of Clinical Epidemiology and Biostatistics, McMaster University, Hamilton, ON, Canada

⁴Population Health Research Institute, McMaster University and Hamilton Health Sciences, Hamilton, ON, Canada

⁵Ryerson University, Toronto, ON, Canada

⁶York University, Toronto, ON, Canada

⁷Evaluative Clinical Sciences, Schulich Heart Research Program, Sunnybrook Research Institute, University of Toronto, Toronto, ON, Canada

⁸McMaster University, Pathology and Molecular Medicine, Hamilton, ON, Canada

⁹Department of Medicine, McMaster University, Hamilton, ON, Canada

Conclusions: Some, but not all, components of the multimedia intervention are feasible and have the potential to induce positive health behavior changes. MI and GRS reports are desired by participants although their impact on inducing sustained health behavior change requires further evaluation. Information generated from this pilot study has directly informed the design of another randomized trial designed to reduce MI risk among South Asians.

Trial Registration: ClinicalTrials.gov NCT01577719; http://clinicaltrials.gov/ct2/show/NCT01577719 (Archived by WebCite at http://www.webcitation.org/6J11uYXgJ).

(JMIR Res Protoc 2013;2(2):e33) doi: 10.2196/resprot.2621

KEYWORDS

multimedia; South Asians; health; risk; assessment; randomized; trial

Introduction

Background

Myocardial infarction (MI) due to coronary artery disease (CAD) remains a major cause of death globally [1]. The rising prevalence of overweight, obesity, and type 2 diabetes is predicted to potentiate the CAD epidemic in developing countries [2]. South Asians, people who originate from the Indian subcontinent, suffer a high burden of premature MI [3,4], and are projected to account for 40% of the global CAD burden by 2020 [5]. More than 1.2 million South Asians live in Canada and are the fastest growing group of non-white Canadians [6]. Our previous study has shown that, compared to white Caucasians in Canada, South Asians suffer a 2.5 times excess prevalence of elevated glucose (dysglycemia), and CAD [7], and develop cardiometabolic risk factors (ie, abnormal glucose and lipids) at significantly lower body mass index (BMI) values [8].

Despite several previous studies showing excess cardiometabolic risk [4,9,10] and increased premature MI among South Asians [11], there is no routine screening process of South Asians for CAD despite the Canadian Cardiovascular Society recommendations to screen "high-risk" groups including South Asians [12]. Therefore, there is a need for routine screening of CAD risk factors in South Asian adults and to develop and test interventions to improve risk factors among South Asians. This is critical because collectively common risk factors (abnormal lipids, elevated glucose, elevated blood pressure, and abdominal obesity) account for over two-thirds of the population attributable risk of MI [4].

Several studies have shown that multimedia interventions to manage risk factors of common disorders and to modify health behaviors are effective [13-19]. Multimedia interventions include use of email messaging, text messaging, video- or computer-based education, and electronic personalized health records, which are attractive because they involve components of goal setting and feedback—key components of health behavior modification, are relatively cost efficient, and have the potential to be scalable to large numbers of individuals [20-25].

The use of MI risk tools to guide risk factor modification in cardiovascular prevention is increasing [26]. More recently the addition of genetic information into these risk tools has been evaluated. This has been made possible by the recent large-scale genetic studies that have identified common genetic variants

associated with MI risk. The most robust genetic variant associated with increased risk for MI is a common polymorphism located on the short arm of chromosome 9 (9p21) [27,28]. This genetic variant is common in the general population, with 50% of people carrying one copy of the risk allele, which increases MI by 15-20%, and 25% of the population carrying two copies of the risk allele, which increases MI risk by 30-40% [29]. Further there is evidence to suggest that the MI risk associated with 9p21 may be modified by healthy dietary patterns [30]. While some recent studies have evaluated whether knowledge of genetic risk of a condition influences individuals' behavior change [31,32], the results remain inconclusive. To our knowledge there have been no multimedia health behavior modification interventions, which have incorporated genetic risk information among South Asians at risk for MI.

Objective

To address this gap we conducted a pilot study, the South Asian HeArt Risk Assessment (SAHARA) among at-risk South Asians living in Canada, to determine: (1) the feasibility of a culturally tailored multimedia intervention to induce positive behavioral changes associated with reduced MI risk factors, and (2) the effectiveness and acceptability of information communicated by individualized MI and genetic risk score (GRS) reports. Information generated from the SAHARA pilot study will directly inform the design of another randomized trial designed to test the effectiveness of this intervention to reduce MI risk among South Asians.

Methods

Study Design and Recruitment

The study is a randomized controlled pilot trial that was approved by the McMaster/Hamilton Health Sciences Research Ethics Board on June 3, 2009 (09-225).

Individuals were recruited from places of worship and community centers in Southwestern Ontario, Canada, during the period from January 16, 2011 to January 29, 2012. Recruitment clinics were setup in these "high-yield" locations at high yield times (following weekly ceremonies and scheduled activities) to maximize enrollment. The study team contacted community leaders in the recruitment locations to obtain permission to inform the congregation about the study, and this was done 1-2 weeks prior to the screening event.



Eligibility

Men and women ≥30 years of age of South Asian ancestry, defined as people whose ancestors originate from the Indian subcontinent (India, Pakistan, Bangladesh, and Sri Lanka), were eligible for inclusion in the SAHARA pilot study. All participants were required to have access to email, cell phone with text messaging capability, or a smart phone (ie, a handheld device capable of sending and receiving text messages and searching the Internet such as an iPhone or Blackberry).

Exclusion Criteria

Individuals who had suffered a previous MI, had coronary artery bypass graft (CABG) surgery, coronary angioplasty, or stroke, who were not permanent residents of Ontario, and who did not have an Ontario health card were excluded.

Consent and Baseline Data Collection

Written informed consent, including consent to use of the health card number to facilitate future record linkage with health services databases, and to analyze DNA for genetic variants, was obtained from each participant. Information on risk factors including cholesterol status, diabetes, hypertension, current, former, and second-hand exposure to tobacco smoke, diet, physical activity, sedentary behaviors, and psychosocial stress questions was collected. Stages of change information based on Prochaska's model of change [33] were also obtained for diet, physical activity, sedentary behavior, and smoking. Blood pressure (two measures 3 minutes apart using an automated OMRON device), body weight and height (to calculate BMI), waist and hip circumference, and body fat percentage using a digital bioelectrical impedance scale were measured. A 30-mL nonfasting blood sample was collected from all participants, and was processed onsite within 2 hours of collection. The blood samples were analyzed for apolipoprotein A1 and B, HbA1C, and the 9p21 single nucleotide polymorphism (SNP) (rs1333049) genotype using Taqman. All genotypes were in Hardy-Weinberg equilibrium (HWE) for the total sample (P>.05). Previous studies have reported a minimal difference in apolipoproteins' levels when comparing fasting to nonfasting levels [34]. The remaining serum and plasma aliquots were placed in long-term storage for future study-related analysis.

Risk Profile

Using the information collected at the baseline visit, a MI risk report was generated for each participant using the

INTERHEART risk score (IHRS; Multimedia Appendix 1, which is a simple and valid risk factor scoring system developed and validated from the INTERHEART case-control study to assess MI risk in adult men and women [35]. This risk model included the following factors: apolipoprotein B-to-A1 ratio, smoking, second-hand smoke exposure, hypertension, HbA1c, abdominal obesity, physical inactivity, diet, and psychosocial factors. As part of the SAHARA pilot study the risk score report was pretested and modified in an easy to understand format that classifies individuals as low (0-9), moderate (10-15), or high (16-48) risk using a color visual display (Figure 1) (also see website [36]). In addition to IHRS, a GRS based on 9p21 genotype information was generated. The GRS was developed, pretested, and modified in an easy to understand format and classifies individuals who have 0, 1, or 2 risk alleles using a color visual display (Figure 2). The contents of the report were pretested in 2 focus groups conducted at a South Asian temple, and modified to the grade 5 reading level.

Randomization

MyOSCAR-SAHARA

Approximately 4-6 weeks after the screening visit was completed, participants were sent an email asking them to log onto the secured MyOSCAR-SAHARA website [37], to access their risk score results. If they were eligible for randomization (based on study inclusion criteria), they were prompted to click on a button that took them to a Web portal to be randomized to intervention or control (usual advice) groups using a computer-generated algorithm in OSCAR (Open Source Clinical Applications and Resources)—an open source software project launched by the Department of Family Medicine at McMaster University in Hamilton, ON, Canada, in 2002, designed for the delivery of evidence-based resources and decision support at the point of care for both patients and providers [37]. We used a specially constructed MyOSCAR-SAHARA personalized website to enable study participants' to retrieve their results, and to set goals which triggered a series of goal-tailored health messages they received by email or text message (for screenshots, see Figures 3-7).

Intervention and control groups received the same baseline assessment and usual care while only the intervention group received the study intervention.



Figure 1. IHRS risk report example.

Risk Factor	Value	Score
Age & Sex:	You are a Female, under 65 years	
Apo B:A1 Ratio	0.45	(
Smoking:	You are a former smoker	
Second hand smoke	Less than 1 hour of exposure per week	
Diabetes:	You have diabetes	(
Blood Pressure	132/75	
Desirable Blood Pressure: 120/80 mmHg		
Walet to Hip Ratio: Desirable Walst to Hip Ratio: Less than 0.87	Waist circumference: 80,10cm Hip circumference: 83,10cm WHR: 0.96cm	:
Psychosocial Factors		
General Stress:	Several periods or permanent stress	3
Feeling sad or blue for 2 weeks or more in the past 12 months:	No	
Diet		
Salty foods or snacks one or more times a day:	Yes	- 1
Deep fried foods or snacks or fast foods 3 or more times a week	c No	
Vegetables one or more times a day:	Yes	
Fruit one or more times a day	Yes	
Meat and/or poultry 2 or more times a week	No	
Physical Activity		
Leisure time	Moderate/High exercise	
Your Score		14



Figure 2. Genetic risk score. Through your blood work, we looked for a specific SNP in your DNA which has been shown to be a marker for heart attack risk. This SNP is located on chromosome 9, and is known as 9p21. The SNP is not within a gene itself, but is likely closely related to a gene which causes coronary artery disease. The 9p21 SNP has been shown to increase heart attack risk in several different ethnic groups, including South Asians. Based on your blood work, we determined if you did not have this SNP, only had it on one chromosome (inherited from one parent), or had it on two chromosomes (inherited from both parents). Having either one or two copies of this marker increases your genetic risk of having a heart attack.





Figure 3. SAHARA home page.



Figure 4. Welcome email.

Obtain your username and password from the first welcome email: (* * * D (1) (1) (1) (1) Reply Reply Forward to All Respond

Respond

Actions:

| Actions | Respond | Related * Select sahara.mcmaster@gmail.com on behalf of Sahara Administrator [sahara@mcmaster.ca] Sent: Thu 2011-06-23 12:23 PM Welcome to SAHARA ubject: Dear John Smith, Thank you for taking part in the SAHARA study. You completed your first visit on Jan 1, 2011. We have completed the analyses required for your Personal Heart Disease Risk Report. You will be receiving another email shortly that contains the link to our secure SAHARA website. When you log into your account on the website, you may view your Personal Heart Disease Risk Report and participate in the multimedia intervention (if selected). Please use the following to login in to your account: Your password= securepass (If you have any questions or concerns please let us know. (Email: sahara@mcmaster.ca, Tel: 905 527-4322 ext. Thank you for your continued participation in the SAHARA Study. Sincerely. The SAHARA Study Team Email: <u>sahara@mcmaster ca</u> Tel: <u>905-527-4322 ext 40378</u> Website: www.saharaproject.ca SAHARA



Figure 5. Second welcome email.

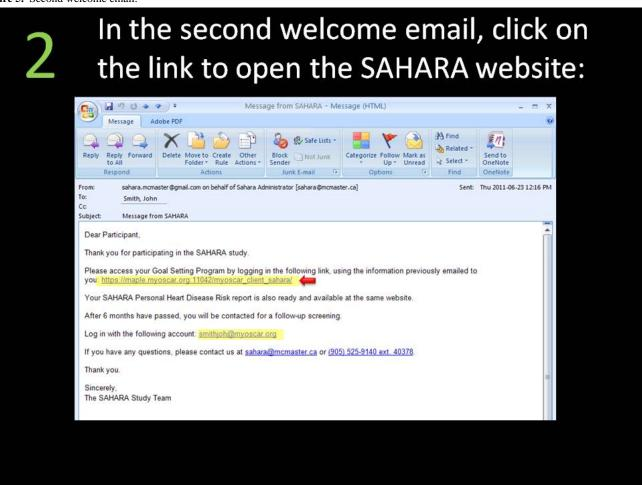


Figure 6. MyOSCAR Web login.





Figure 7. SAHARA Web consent and personal health record page.



Intervention

Participants randomized to the intervention were prompted to choose a health goal on the website in the areas of (1) healthy diet, (2) physical activity, (3) reducing sedentary behaviors, and (4) smoking cessation, and were prompted to update their goals weekly on the website. Participants then received health messages via email or text, tailored to their chosen health goal on a daily basis. The messages were based on self-efficacy and social support concepts [38-41] to motivate subjects to make health behavior changes including providing advice and support regarding reduction of energy-dense, nutrient-poor foods (ie, fried, fast foods, sugary beverages, and desserts), advocating increased consumption of fruits and vegetables, encouraging sedentary individuals to minimize sedentary behaviors and increase regular physical activity, and encouraging smokers to quit smoking. Participants were given a choice of methods to receive the health messages by: (1) email sent to an account using a personal computer or a handheld device (eg, BlackBerry, iPhone, or other smartphones), or (2) text message (short message service, SMS) to a handheld device (any cell phone).

In addition to the health messages, a weekly health tip was sent to all intervention participants by email outlining a particular health topic related to healthy lifestyle or an analysis of a recent medical study reported in the press. All of these health messages were then posted on our public website (Figure 3). The components of the intervention are listed in Textbox 1

Control

Participants randomized to the control group were provided with advice on how to interpret their risk report, and if any significantly abnormal results were identified, they were encouraged to discuss them with their family doctor. All participants had access to the SAHARA website that contained health information regarding cardiovascular risk factors from a South Asian perspective [42]. This website includes information on culturally relevant healthy dietary habits, and the health benefits of regular physical activity. The site also includes a frequently asked questions section, and a mechanism for participants to ask our study team study-related questions and receive feedback.

Textbox 1. Multimedia intervention components of the SAHARA pilot study.

Components for intervention participants:

- MyOSCAR-SAHARA Goal selection program: a tool which permits participants to select biweekly goals related to improving diet, increasing activity, decreasing smoking, and reducing sedentary behaviors
- Daily health messages—sent via email or text: messages provided tips on how to counter unhealthy habits and maintain healthy ones
- Biweekly reminders to pick a health goal and monitor progress on the goal
- Access to latest health information through personal MyOSCAR-SAHARA account
- · Access to healthy living videos, such as yoga and other exercise regimens



Website Usage and Adherence to Intervention "Fidelity"

Participants usage of the goal setting website was monitored centrally, and for those participants who did not log on to access their risk score reports or for intervention participants who had not set goals 2 weeks from the time they were prompted by email, a study team member attempted to reach them by telephone to encourage them to access their results and set goals. After 4 weeks if results had not been accessed from the website, a printed MI and genetic risk score report was mailed to participants' home.

Pilot Study Outcome Measures

The two outcome measures of the pilot study included: First, feasibility of the intervention, defined by: (1) success at transmitting risk score information and health messages via electronic media (website, email, and cell phone), (2) success at participants returning to use the website and set health goals, as this reflects the uptake of the intervention and helps to assess the effect of intervention on health behaviors, and (3) trend in the risk score change to indicate if the intervention leads to progressive health behavior change. Second, effectiveness and acceptability of risk score information was measured by: (1) participants' knowledge of their risk score over time, (2) if this information induced positive behavior change, and (3) participants' satisfaction with the information received.

Follow-Up

All participants were followed up for a minimum of 6 months after randomization and repeat risk factor assessment was collected at the end of the study. End of study data were collected via face-to-face reassessment at the recruitment sites (238/324, 73.5%) and by telephone or mail (86/324, 26.5%). Repeat HbA1C and apolipoproteins A1 and B were also collected from participants who attended the face-to-face reassessment visit.

The reporting of this study follows the CONSORT-EHEALTH [43] guidelines Multimedia Appendix 2.

Results

Summary

Participants (n=412) were screened from 11 centers between January 2011 and January 2012. Among them, 41 were ineligible (5 had cardiovascular disease—CVD, 23 had no email accounts, 13 were missing information required for the risk score, and 4 were eligible but not randomized due to a clerical error), leaving 367 participants randomized into the pilot study. Follow-up data collection occurred between October 28, 2011 and November 11, 2012. The median time of follow-up is 280 days with the interquartile range (IQR) of 252-319 days follow-up. As shown in Figure 8, there were 43 participants (21/167, 12.6% and 22/204, 10.8% of the intervention and control group, respectively) who did not complete the follow-up (21 were not contactable and 22 participants withdrew from the study).



Participants' characteristics are shown in Table 1. Briefly the mean age is 53.8 years (minimum age=30.0 years, maximum age=82.0 years, and median age=53.0 years), approximately half are women, and the majority of participants are immigrants to Canada. More than half reported speaking English at home, 88.7% (323/364) received more than secondary school education and 69.2% (254/367) are actively employed. More than 52.0% (191/367) are vegetarian; few (4/367, 1.1%) use or are exposed to tobacco, and approximately one-quarter (27.5%, 101/367) engage in regular physical activity. Further, more than 32.0% (117/367) are exposed to more than 2 hours of screen time per day. The mean BMI at baseline is 26.4 (SD 3.5) for men and 26.5 (SD 4.1) for women. Three quarters of participants have one or two risk alleles for the 9p21 genetic variant.

Risk Factor Information at Baseline and End of Study

Table 2 shows participants' risk factors at baseline and follow-up. Over a quarter of all participants had hypertension and elevated cholesterol at baseline, and 13.8% (44/319) reported having type 2 diabetes. Over two thirds of participants are inactive at leisure time, the mean servings of fruits and vegetables consumed daily are 2 and 3, respectively, and more than 27.1% (86/317) of participants reported having stress and depressive symptoms. Objective study measures including HbA1c (mean 5.9, SD 0.8; apolipoprotein B-to-A1 ratio: mean 0.68, SD 0.18) and waist-to-hip ratio (WHR, men: mean 0.95, SD 0.05; women: mean 0.88, SD 0.07) indicate that the cohort has a moderate risk for MI, with the mean IHRS being 13.0 (SD 5.8).

Feasibility: Success at Transmitting Messages Via Electronic Media

All participants were required to have an email access (including shared family email if they choose to use this email account) to be eligible for this study. The majority of participants (352/367, 96%) had personal email access (Table 3). Most participants had no difficulty logging into website or viewing their results, although 23% (74/324) reported having some technical problems with the website, which inhibited the risk score report and health messages delivery.

Success at Participants Returning to Use the Website and Set Health Goals

Participants use of the MyOSCAR-SAHARA website was monitored to determine how many participants logged on to the website to view their risk score reports and in the case of intervention participants, to set health goals. The login to the study MyOSCAR-SAHARA website was low for both groups (82/182, 45.1% of intervention and 115/185, 62.7% of control groups did not logon or used the website only once). The mean number of login attempts of the intervention group mean was 2.64 (SD 3.17, median 2.0) and the control group was 1.63 (SD 2.14, median 1.0). The difference between intervention and control groups login was statistically significant as expected since the intervention group was asked to set goals (Wilcoxon two-sample test, P=.0003). Figure 9 shows the frequency of login by intervention and control groups. On average the intervention group selected 1.12 goals (SD 1.67, median 1.0).



Figure 8. Participants' flow diagram.

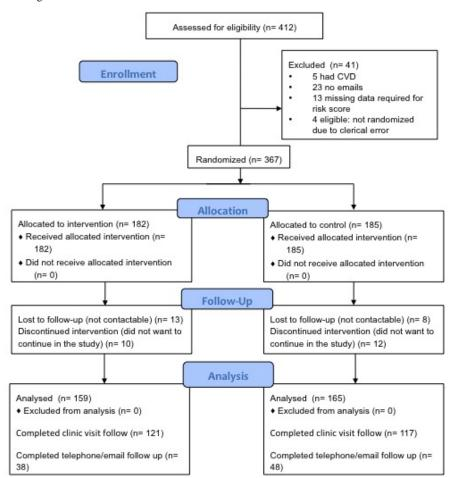




Table 1. Demographic characteristics.

Characteristics		Overall	Intervention	Control
Number of participants		367	182	185
Age in years, mean (SD)		53.8 (11.4)	54.6 (11.5)	53.0 (11.3)
Median age (min, max)		53.0 (30.0, 82.0)	55.0 (31.0, 81.0)	53.0 (30.0, 82.0)
Male/female (%)		176 (48.0)/191 (52)	84 (46.2)/98 (53.8)	92 (49.7)/93 (50.3)
Ancestral country of orig	in (%)			
In	ndia	327 (89.1)	163 (89.6)	164 (88.6)
P	akistan	4 (1.1)	2 (1.1)	2 (1.1)
S	ri Lanka	4 (1.1)	2 (1.1)	2 (1.1)
C	ther	32 (8.7)	15 (8.2)	17 (9.2)
Place of birth—Canada, (%	5)	9 (2.5)	1 (0.6)	8 (4.4)
Language spoken at home-	—English, (%)	188 (52.2)	93 (52.0)	95 (52.5)
Married (%)		337 (92.1)	167 (91.8)	170 (92.4)
Post-secondary education (%)	323 (88.7)	156 (86.7)	167 (90.8)
Employed (%)		254 (69.2)	119 (65.4)	135 (73.0)
Household income >CDN\$	6 60,000/year (%)	218 (61.6)	106 (59.6)	112 (63.6)
Alcohol consumption ≥1 d	rink per day (%)	23 (6.4)	11 (6.0)	12 (6.8)
Vegetarian (%)		191 (52.5)	90 (49.5)	101 (55.5)
Daily activity mild/none (%	6)	266 (72.5)	125 (69.8)	141 (77.0)
Screen time mean minutes/	'day (SD)	140.1 (130.7)	133.8 (121.5)	146.3 (139.2)
BMI—male, mean (SD)		26.4 (3.5)	26.5 (3.6)	26.4 (3.3)
BMI—female, mean (SD)		26.5 (4.1)	26.2 (3.7)	26.8 (4.5)
One or two risk alleles of 9	p21 (%)	261 (73.3)	130 (74.3)	131 (72.4)



Table 2. Baseline and follow-up risk factors in intervention and control groups.

Risk factor	Intervention			Control		
	Baseline	Follow-up	P value ^a	Baseline	Follow-up	P value ^a
Apolipoprotein B/apolipoprotein A1 ratio (SD)	0.66 (0.19)	0.67 (0.18)	.42	0.70 (0.18)	0.71 (0.20)	.59
HbA1c (SD)	5.9 (0.8)	5.9 (0.8)	.81	5.8 (0.8)	5.9 (0.9)	.01
Self-reported diabetes, b nc (%)	31 (20.0)	36 (23.2)	.03	13 (7.9)	16 (9.7)	.08
Self-reported hypertension, n ^c (%)	43 (28.1)	46 (30.1)	.08	36 (22.4)	42 (26.1)	.01
Elevated BP, ^d n (%)	35 (30.4)	25 (21.7)	.06	31 (27.0)	22 (19.1)	.08
Mean SBP (SD) mm Hg	128 (18)	124 (16)	.008	127 (19)	123 (17)	.003
Mean DBP (SD) mm Hg	81 (10)	79 (10)	.006	82 (11)	79 (11)	<.0001
Waist-to-hip ratio—male, mean (SD)	0.95 (0.06)	0.96 (0.06)	.68	0.95 (0.05)	0.94 (0.06)	.07
Waist-to-hip ratio—female, mean (SD)	0.89 (0.07)	0.88 (0.07)	.12	0.87 (0.06)	0.87 (0.06)	.62
Stress in last year at baseline and in last 6 months at follow-up, n (%)	48 (30.8)	29 (18.6)	.001	52 (32.1)	33 (20.4)	.002
Depression for ≥2 weeks in last year at baseline and last 6 months at follow-up, n (%)	50 (32.3)	24 (15.5)	.0001	36 (22.2)	16 (9.9)	.0009
Mean servings of fruits/day (SD)	2.0 (1.2)	2.0 (1.2)	.90	2.0 (1.2)	1.9 (1.4)	.67
Mean servings of vegetables/day (SD)	3.0 (1.7)	2.8 (1.8)	.24	3.0 (1.9)	2.9 (1.9)	.83
Mean servings of deep fried foods/snacks per day (SD)	0.3 (0.5)	0.2 (0.2)	.0005	0.3 (0.4)	0.2 (0.4)	.003
Moderate/very active in leisure time, n (%)	58 (37.9)	88 (57.5)	<.0001	47 (29.0)	77 (47.5)	<.0001
Self-reported high cholesterol, c n (%)	42 (28.2)	49 (32.9)	.008	37 (22.6)	44 (26.8)	.008
IHRS ^{e,f} (SD)	13.4 (5.8)	12.0 (5.8)	.002	12.6 (5.9)	11.7 (5.9)	.05

^aPairwise comparison of data using paired *t*-test for continuous measures and McNemar's test for categorical measures.



^bPrevalence of events at follow-up includes baseline plus additional new events since baseline. Therefore the prevalence of diabetes, hypertension, and high cholesterol are higher at follow-up.

^cNumber of participants with data available for the specific variable.

 $^{^{}m d}$ Bloodpressure (BP) was measured at baseline and follow-up. Elevated BP is >140/90.

^eIHRS: INTERHEART risk score.


^fNo significant difference in change between the intervention and control group (P=.70).

Table 3. Electronic access and reported technical difficulties.

Baseline	Overall, n=367	Intervention, n=182	Control, n=185
	n (%)	n (%)	n (%)
Personal email access	353 (96.2)	176 (96.7)	177 (95.7)
Smart phone access	73 (19.9)	41 (22.5)	32 (17.3)
Cell phone access	177 (48.2)	98 (53.8)	79 (42.7)
Receive and send text messages	127 (34.6)	141 (38.5)	57 (30.8)
Check email multiple times per day	148 (40.3)	79 (43.4)	69 (37.3)
Participants who completed follow-up	324 (88.3)	159 (87.4)	165 (89.2)
Problems accessing results on website	25 (7.7)	9 (5.7)	16 (9.7)
Logon difficulties to website	37 (11.4)	17 (10.7)	20 (12.1)
Did not receive email with instruction on logon	11 (3.4)	4 (2.5)	7 (4.2)
Instructions were unclear	10 (3.1)	4 (2.5)	6 (3.6)
MyOSCAR-SAHARA website was difficult to use	13 (4.0)	4 (2.5)	9 (5.5)
Total problems with MyOSCAR-SAHARA website	74 (22.8)	31 (19.5)	43 (26.1)



Figure 9. Summary of login attempts to website over the course of the pilot study.



Signal That Intervention Leads to Behavioral Changes

Both the intervention and control group showed a reduction at follow-up in blood pressure, and reported less stress and depression compared to baseline. There was also an improvement in physical activity and reduction in fried food and snacks consumption in both groups at follow-up. Comparing follow-up to baseline score change, the intervention group had a significant reduction in their IHRS score at follow-up (intervention group baseline IHRS: mean 13.4, SD 5.8; follow-up IHRS: mean 12.1, SD 5.9, P=.002), and a trend was seen in the control group (baseline IHRS: mean 12.6, SD 5.8; follow-up IHRS: mean 11.7, SD 5.9, P=.05) (see Table 2), though these results were not statistically significant.

Risk Score

Risk Report Feedback

Participants were asked to acquire their risk score reports (IHRS and GRS) following the baseline assessment by logging onto the MyOSCAR-SAHARA website. If they did not retrieve it, it was mailed to their homes. At the end of the study, participants were asked about their knowledge and recall of their risk scores (Tables 4 and 5). Overall while participants reported appreciating receiving their risk information, the recall between baseline and end of study of risk status was low. For example, of 68 participants who were told they were high-risk at baseline, only 11 recalled this correctly (11/68, 16.2%), 17 recalled being moderate risk (17/68, 25.0%), 3 recalled it being low risk (4/68,



4.4%), and 37 could not recall their risk score (37/38, 54.4%) at all. Similarly only 7.3% (5/68) of participants recalled their increased genetic risk score accurately at follow-up (Table 5).

Risk Scores and Motivation to Change

Figure 10 shows individuals reporting that knowledge of their risk for MI could be a motivator to change health behaviors including diet and physical activity. There was a trend (P=.06) showing the intervention group as compared to the control group was more likely to agree that the risk score was a motivator for increasing health behaviors especially for physical activity, though these results were not statistically significant (Figure 10).

Stages of Change

We assessed the stages of change for three main domains: diet, physical activity, and weight loss. Although we also included smoking, only three individuals are current smokers in this sample. Overall, more than 13.9% (51/367) of participants progressed from inactive (precontemplation, contemplation,

and preparation) to the active (action, maintenance) stage in diet and physical activity, and 12.5% (46/367) progressed to the active stage in weight loss plans; however, no significant differences were observed between intervention and control groups (Table 6).

Exit Survey

At the end of the pilot study, feedback from the study participants was obtained by asking all participants about their experiences of participating in the pilot study. The main feedback included: (1) daily messages were too frequent which could potentially lead them to ignore the messages; (2) phone calls to remind participants to login to the study website were too frequent, while others reported that there was not enough in-person contact and would have liked to have a mid-program visit that with more face-to-face contact with the study team; and (3) IHRS and GRS reports should be sent via email and remove the website login component. Most of the participants reported that participation in the SAHARA study was worthwhile for them. Table 7 shows summary of the exit survey.

Table 4. Agreement between MI risk score results and participants recall of risk score at follow-up.

Actual IHRS score category at baseline	Recall of risk score category at follow-up					
	Low	Moderate	High	Do not know	Total	
Low	47	15	2	63	127	
Moderate	11	46	6	59	122	
High	3	17	11	37	68	
Total	61	78	19	160	318	

Table 5. Agreement between genetic risk score results and participants recall of risk score at follow-up.

Actual GRS score category at baseline	Genetic risk category recall at follow-up				
	Not increased	Not increased Increased Do not know Total			
Not increased (0 risk alleles)	22	6	56	84	
Increase (1 or 2 risk alleles)	38	16	172	226	
Total	60	22	228	310	



Figure 10. Motivation to change behavior based on risk score reports.

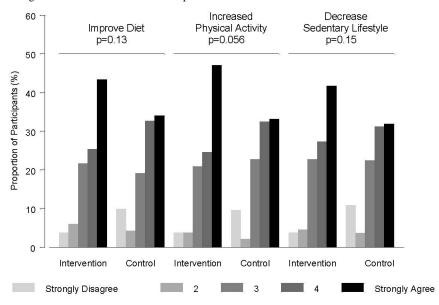


Table 6. Stages of change^a: moving from inactive to active stage by intervention at follow-up.

Domain	Overall, %	Intervention,%	Control, %	P value ^b
Diet	14.9	15.7	14.1	0.69
Weight loss	12.5	13.7	11.4	0.53
Physical activity	14.2	15.5	12.9	0.51

^aStages of change levels: 1=precontemplation, 2=contemplation, 3=preparation, 4=action, 5=maintenance. Inactive=levels 1-3, active=levels 4-5.

Table 7. Exit survey (n=317).

Rank		Intervention, n (%)	Control, n (%)	
(A) Did you	ı find participation in SAHARA to be w	orthwhile? ^a		
	Number of participants	155 (48.8)	162 (51.1)	
	Very worthwhile	75 (48.4)	78 (48.2)	
	4	47 (30.3)	45 (27.8)	
	3	24 (15.5)	19 (11.7)	
	2	8 (5.2)	10 (6.2)	
	Not at all worthwhile	1 (0.6)	10 (6.2)	
(B) Did you	ı succeed in setting and achieving your l	nealth goals? b		
	Number of participants	153 (48.3)	157 (49.5)	
	Very successful	27 (17.7)	27 (17.2)	
	4	60 (39.2)	50 (31.9)	
	3	51 (33.3)	38 (24.2)	
	2	9 (5.9)	25 (15.9)	
	Not at all successful	6 (3.9)	17 (10.8)	

^aThere was no significant statistical difference between intervention and control groups in their view of study participation (P=.09; obtained from chi-square tests).

^bThe intervention group reported that they were more likely to be successful in achieving their goals than the control group (*P*=.004; obtained from chi-square tests).



^bThese results were obtained from chi-square tests.

Discussion

Principal Findings

We observed that a multimedia health behavior intervention is feasible in a South Asian population at risk for MI. While participants reported being motivated by receiving the risk score information, a number of features of the SAHARA intervention require optimization prior to assessing its effectiveness in MI risk factor reduction.

Most participants had access to email, Internet, and text messages and had no difficulty receiving email or text messages. However, our requirement of participants to proactively logon to the website to receive their risk reports, and to set goals was problematic with 23.9% (88/367) of the study participants reporting technical difficulties. It is likely that this contributed to the low number of goals chosen over the course of the follow-up, and reduced the interventions potential impact on changing health behaviors. In addition, participants received the study messages either by email/text checked on a mobile device or emails checked on a fixed device. These different methods of receiving messages may have also impacted the uptake of the study intervention. The anticipated difference would be based on the fact that the mobile device message would likely be received in real time or close to it, whereas the fixed device message might not be received immediately, although it may reach people when they're more ready to act on the information (ie, they have specifically chosen to sit down at the computer, as compared to a mobile device when the email/text may arrive when the person is doing something else). In this study it is not known the impact of receiving messages via mobile or a fixed device on the intervention uptake and outcome. Despite these technical challenges, the intervention group showed a significant reduction in the IHRS score at follow-up, and were more likely than control subjects to report that their personalized risk scores motivated them to increase their healthy dietary choices, physical activity, and reduce sedentary behaviors. The greater engagement of the intervention group in the study, their receipt of regular messages and reminders to change their health behaviors, may explain this difference.

Based on the participants' feedback from the exit survey, the use of a website health behavior intervention, which requires participants to logon to a website, reduces the chances that participants will be engaged in the study. In our study, 54.9% (100/182) of the intervention group logged onto the website at least twice, which is in keeping with previous studies using Internet-based intervention to aid smoking cessation [44]. A systematic review and meta-analysis of Web-based intervention studies to induce behavioral changes reported that the average logon to website/person/study duration in weeks varies from 2.6 logons/person/32 weeks in a study of depression to 1008 logons/person/36 weeks in a study of HIV. In addition the average time spent on website in minutes per person varied from 4.5 to 45 minutes/person [45]. Furthermore, even when information is sent directly to participants by email, the rate of opening the email is variable. For example in a study of 345 men and women where daily email messages were sent to

improve employees' diet and physical activity behaviors in the workplace, only 68.9% (238/345) of the emails were opened by study participants [23], even though all study participants worked in the same office and had a computer at their desk. This is consistent with other studies using Web-based interventions where an uptake of only 62% was reported [46]. To optimize the uptake of the intervention for the main SAHARA trial we will ask participants to set their goals at the baseline interview, we will remove the logon to website requirement to access risk score reports, and we will deliver the reports directly to participants by emails. These components will be followed by telephone calls and one face-to-face visit mid-way through the study, to ensure receipt and knowledge of risk scores, and to maintain participant interest in the study.

Individuals who participated in this pilot study were at moderate risk of MI based on their baseline IHRS compared to risk score values reported in the validation study [35]. Both the intervention and control groups made some progress in changing their health behaviors and in general participants reported the information they received was useful. Despite participants claiming that their risk reports motivated behavioral changes, half of the participants could not recall their risk report at 6 months. The poor risk score recall may reflect low health literacy (ie, the degree to which individuals can obtain, process, and understand the basic health information) and numeracy (how individuals interpret medical risk information) [47]. However, our sample was of high socioeconomic status, well educated, and we pretested our risk score information in focus groups and presented the information (Figure 2) at the grade 5 reading level. Thus, we attempted to minimize low health literacy and numeracy as possible barriers to understanding risk score information. It is also possible that the active phenomenon of resistance to retain negative information about one's health to maintain an optimistic view of future health was at play. Such views have been described as psychological defense mechanisms [48]; however, it is difficult to confirm if such views hold in the current study. In addition, the low risk score recall may also represent the phenomenon of "unrealistic optimism" whereby individuals display an optimism bias when evaluating own susceptibility to risk [49]. However, this view does not explain the poor recall of low-risk reports.

The low recall rate of health information received, including in face-to-face counseling, is not uncommon. In a large study investigating the recall of health advice given face-to-face to patients (n=3261) who participated in the EuroHeart Failure Survey 12 weeks following discharge, only 57.8% (1885/3261) of patients recalled advice on exercise, 54.9% (1793/3261) recalled advice on diet, 41.9% (1369/3261) recalled advice on smoking, and only 38.9% (1271/3261) recalled advice on alcohol [50]. Nonetheless in our study, participants reported that knowledge of their risk factor and genetic risk score were motivators to improve their health behaviors even if they could not recall their exact risk category. It is possible that recall may vary by the type of information provided to participants, and recall may decrease over time. For example, patients with type 2 diabetes are more likely to recall health recommendations regarding medications than regarding health behaviors [51], and provision of genetic risk information to smokers regarding



their risk of lung cancer showed early high recall of risk status yet lower recall with increasing duration of follow-up [52]. We hypothesized that genetic information may motivate behavior change differently than nongenetic health information because of the highly personalized nature of the information [47]. In a recent study among patients with type 2 diabetes who participated in a lifestyle modification trial in which genetic information was provided in a gene score, almost all participants (98%) reported that high-risk genetic results would increase their motivation for lifestyle modification. On the other hand their response to receiving low-risk genetic results varied, with some reporting that low-risk genetic status would decrease their motivation to take on lifestyle changes. However, their reported response has not yet been correlated to their actual change in risk factors as this study is on-going [53]. Future studies, including the main SAHARA trial must assess if provision of genetic risk information is strongly correlated with changes in risk factors and clinical outcomes.

We assessed the stage of change transition over the course of the follow-up. It is known now that the stages of change are not linear and individuals do not progress from one stage to the next as originally proposed [33]. Rather, these stages follow a spiral model with relapses that resets the process back to the precontemplation stage [54]. Despite these challenges, the stages of change model is widely used and accepted as a useful measure to assess motivation to change and the impact of this motivation on achieving the desired behavioral modification [55]. We observed that 25.8% (94/367) of the participants progressed forward in stages of change relating to physical activity, while 18.2% (67/367) regressed in their stages of change. Overall however more than 12.5% (46/367) progressed from the inactive to an active stage at the end of study in all three domains (physical activity, diet, and weight loss). No difference between intervention and control subjects in stages of change transitions was observed.

Limitations

Our pilot study had a number of strengths, which include recruitment of an apparently healthy population sample of reasonable size, and prospective measurement of health behaviors that included objective measurements (ie, lipid, blood pressure, and anthropometric measurements). Some limitations of our intervention occurred including the technical challenges of logging onto the website, the low rate of logons to set health goals, and relatively poor recall of personal risk at follow-up. Despite these, a significant reduction in the MI risk score was observed in follow-up. In addition the SAHARA study population may not be representative of all South Asians in Canada; however, the socioeconomic characteristics of SAHARA participants are similar to findings from previous health surveys in Ontario [56].

Modifications to the SAHARA Trial Intervention

We have taken a number of steps to optimize the SAHARA intervention prior to testing its effectiveness in MI risk reduction in a future trial. These changes include: (1) risk reports and randomization status will be emailed directly to participants, (2) the number of health goals participants can focus on has been reduced from 4 to 2, with only one being chosen at one time for a 6-month duration, (3) the duration of follow-up will be extended to 12 months with baseline, 6 months and 12 months face-to-face visits occurring, (4) increasing the frequency of in-person contacts to improve adherence to the intervention and interest in the program, (5) health tips will be tailored to each participant based on the goal selected and their readiness to change, and (6) the frequency of messages will be reduced from daily to weekly and sent at a time of day chosen by participants.

Conclusion

A multimedia intervention is feasible and has the potential to induce positive health behavior changes aimed at reducing MI risk. Information generated from the SAHARA pilot has directly informed the design of the main randomized trial designed to test the effectiveness of a multimedia behavioral intervention to reduce MI risk among South Asians.

Acknowledgments

This study was funded by a grant from the Heart and Stroke Foundation of Ontario, HSFO Grant # NA 6865. We would like to thank the coordinating center members Andre Oliveria, Zahra Sohani, Fahd Naufal, Chetna Mistry, Sindoora Iyer, Hasheel Lodhia, Manpreet Kooner, Farah Khan, Sadia Wasty, Shruti Javali, Sujane Kandasamy, Monisha Nundy, Debi Sloane, Sarah McGarrity, Rani Sethi, Chander Khanna, Thiagarajan, Rita Verma, Yashoda Valliere, Taran Ohson, Anisha Dubey, Stacey Nezic, Enrico Rullo, Arjun Kumar, and Sherry Zafar. We would like to also thank the MyOSCAR-SAHARA Development team members Tracey Carr and Jay Gallagher, who are also collaborators of our work.

Conflicts of Interest

The funding sponsor has no role in the conduct or reporting of the study. MyOSCAR-SAHARA was developed by the Department of Family Medicine, McMaster University. Dr Anand holds a Canada Research Chair in Ethnicity and Cardiovascular Disease, Michael G DeGroote Chair Heart and Stroke Foundation Chair in Population Health, and May Cohen Eli Lilly Chair in Womens Health at McMaster University.

Multimedia Appendix 1

The INTERHEART Risk Score.



[PDF File (Adobe PDF File), 11KB-Multimedia Appendix 1]

Multimedia Appendix 2

CONSORT-EHEALTH checklist V1.6.2 [43].

[PDF File (Adobe PDF File), 997KB-Multimedia Appendix 2]

References

- 1. Sanderson JE, Mayosi B, Yusuf S, Reddy S, Hu S, Chen Z, et al. Global burden of cardiovascular disease. Heart 2007 Oct;93(10):1175 [FREE Full text] [doi: 10.1136/hrt.2007.131060] [Medline: 17890692]
- 2. Lopez AD, Mathers CD, Ezzati M, Jamison DT, Murray CJ. Global and regional burden of disease and risk factors, 2001: systematic analysis of population health data. Lancet 2006 May 27;367(9524):1747-1757. [doi: 10.1016/S0140-6736(06)68770-9] [Medline: 16731270]
- 3. Bedi US, Singh S, Syed A, Aryafar H, Arora R. Coronary artery disease in South Asians: an emerging risk group. Cardiol Rev 2006;14(2):74-80. [doi: 10.1097/01.crd.0000182411.88146.72] [Medline: 16493244]
- 4. Joshi P, Islam S, Pais P, Reddy S, Dorairaj P, Kazmi K, et al. Risk factors for early myocardial infarction in South Asians compared with individuals in other countries. JAMA 2007 Jan 17;297(3):286-294. [doi: 10.1001/jama.297.3.286] [Medline: 17227980]
- 5. Murray CJL, Lopez AD. The Global Burden of Disease: A Comprehensive Assessment of Mortality and Disability from Diseases, Injuries, and Risk Factors in 1990 and Projected to 2020. Cambridge, MA: The Harvard School of Public Health on behalf of the World Health Organization and the World Bank; 1996.
- 6. Canada S. Ethnocultural Portrait of Canada Highlight Tables, 2006 Census, Statistics Canada, 2006. 2006 Apr 29. URL: http://www12.statcan.ca/census-recensement/2006/dp-pd/hlt/97-562/index.cfm?Lang=E [accessed 2013-08-13] [WebCite Cache ID 6IpiewGZU]
- 7. Anand SS, Yusuf S, Vuksan V, Devanesen S, Teo KK, Montague PA, et al. Differences in risk factors, atherosclerosis, and cardiovascular disease between ethnic groups in Canada: the Study of Health Assessment and Risk in Ethnic groups (SHARE). Lancet 2000 Jul 22;356(9226):279-284. [Medline: 11071182]
- 8. Razak F, Anand SS, Shannon H, Vuksan V, Davis B, Jacobs R, et al. Defining obesity cut points in a multiethnic population. Circulation 2007 Apr 24;115(16):2111-2118 [FREE Full text] [doi: 10.1161/CIRCULATIONAHA.106.635011] [Medline: 17420343]
- 9. Yusuf S, Reddy S, Ounpuu S, Anand S. Global burden of cardiovascular diseases: Part II: variations in cardiovascular disease by specific ethnic groups and geographic regions and prevention strategies. Circulation 2001 Dec 4;104(23):2855-2864 [FREE Full text] [Medline: 11733407]
- 10. Tillin T, Forouhi N, Johnston DG, McKeigue PM, Chaturvedi N, Godsland IF. Metabolic syndrome and coronary heart disease in South Asians, African-Caribbeans and white Europeans: a UK population-based cross-sectional study. Diabetologia 2005 Apr;48(4):649-656. [doi: 10.1007/s00125-005-1689-3] [Medline: 15759110]
- 11. Forouhi NG, Sattar N, Tillin T, McKeigue PM, Chaturvedi N. Do known risk factors explain the higher coronary heart disease mortality in South Asian compared with European men? Prospective follow-up of the Southall and Brent studies, UK. Diabetologia 2006;49(11):2580-2588. [Medline: 16972045]
- 12. Anderson TJ, Grégoire J, Hegele RA, Couture P, Mancini GB, McPherson R, et al. 2012 update of the Canadian Cardiovascular Society guidelines for the diagnosis and treatment of dyslipidemia for the prevention of cardiovascular disease in the adult. Can J Cardiol 2013 Feb;29(2):151-167. [doi: 10.1016/j.cjca.2012.11.032] [Medline: 23351925]
- 13. Kodama S, Saito K, Tanaka S, Horikawa C, Fujiwara K, Hirasawa R, et al. Effect of Web-based lifestyle modification on weight control: a meta-analysis. Int J Obes (Lond) 2012 May;36(5):675-685. [doi: 10.1038/ijo.2011.121] [Medline: 21694698]
- 14. Whittaker R, Maddison R, McRobbie H, Bullen C, Denny S, Dorey E, et al. A multimedia mobile phone-based youth smoking cessation intervention: findings from content development and piloting studies. J Med Internet Res 2008;10(5):e49 [FREE Full text] [doi: 10.2196/jmir.1007] [Medline: 19033148]
- 15. Jay M, Adams J, Herring SJ, Gillespie C, Ark T, Feldman H, et al. A randomized trial of a brief multimedia intervention to improve comprehension of food labels. Prev Med 2009 Jan;48(1):25-31. [doi: 10.1016/j.ypmed.2008.10.011] [Medline: 19022282]
- Barak A, Hen L, Boniel-Nissim M, Shapira N. A comprehensive review and a meta-analysis of the effectiveness of Internet-based psychotherapeutic interventions. J Technol Human Serv 2008 Jul 03;26(2-4):109-160. [doi: 10.1080/15228830802094429]
- 17. Cuijpers P, van Straten A, Andersson G. Internet-administered cognitive behavior therapy for health problems: a systematic review. J Behav Med 2008 Apr;31(2):169-177 [FREE Full text] [doi: 10.1007/s10865-007-9144-1] [Medline: 18165893]
- 18. Spek V, Cuijpers P, Nyklícek I, Riper H, Keyzer J, Pop V. Internet-based cognitive behaviour therapy for symptoms of depression and anxiety: a meta-analysis. Psychol Med 2007 Mar;37(3):319-328. [doi: 10.1017/S0033291706008944] [Medline: 17112400]



- 19. Webb TL, Joseph J, Yardley L, Michie S. Using the internet to promote health behavior change: a systematic review and meta-analysis of the impact of theoretical basis, use of behavior change techniques, and mode of delivery on efficacy. J Med Internet Res 2010;12(1):e4 [FREE Full text] [doi: 10.2196/jmir.1376] [Medline: 20164043]
- 20. Jeste DV, Dunn LB, Folsom DP, Zisook D. Multimedia educational aids for improving consumer knowledge about illness management and treatment decisions: a review of randomized controlled trials. J Psychiatr Res 2008 Jan;42(1):1-21. [doi: 10.1016/j.jpsychires.2006.10.004] [Medline: 17275026]
- 21. Pop-Eleches C, Thirumurthy H, Habyarimana JP, Zivin JG, Goldstein MP, de Walque D, et al. Mobile phone technologies improve adherence to antiretroviral treatment in a resource-limited setting: a randomized controlled trial of text message reminders. AIDS 2011 Mar 27;25(6):825-834. [doi: 10.1097/QAD.0b013e32834380c1] [Medline: 21252632]
- 22. Cole-Lewis H, Kershaw T. Text messaging as a tool for behavior change in disease prevention and management. Epidemiol Rev 2010 Apr;32(1):56-69 [FREE Full text] [doi: 10.1093/epirev/mxq004] [Medline: 20354039]
- 23. Franklin PD, Rosenbaum PF, Carey MP, Roizen MF. Using sequential e-mail messages to promote health behaviors: evidence of feasibility and reach in a worksite sample. J Med Internet Res 2006;8(1):e3 [FREE Full text] [doi: 10.2196/jmir.8.1.e3] [Medline: 16585028]
- 24. Car J, Sheikh A. Email consultations in health care: 2--acceptability and safe application. BMJ 2004 Aug 21;329(7463):439-442 [FREE Full text] [doi: 10.1136/bmj.329.7463.439] [Medline: 15321903]
- 25. Car J, Sheikh A. Email consultations in health care: 1--scope and effectiveness. BMJ 2004 Aug 21;329(7463):435-438 [FREE Full text] [doi: 10.1136/bmj.329.7463.435] [Medline: 15321902]
- 26. Persell SD, Lloyd-Jones DM, Friesema EM, Cooper AJ, Baker DW. Electronic health record-based patient identification and individualized mailed outreach for primary cardiovascular disease prevention: a cluster randomized trial. J Gen Intern Med 2013 Apr;28(4):554-560. [doi: 10.1007/s11606-012-2268-1] [Medline: 23143672]
- 27. Helgadottir A, Thorleifsson G, Manolescu A, Gretarsdottir S, Blondal T, Jonasdottir A, et al. A common variant on chromosome 9p21 affects the risk of myocardial infarction. Science 2007 Jun 8;316(5830):1491-1493 [FREE Full text] [doi: 10.1126/science.1142842] [Medline: 17478679]
- 28. Schunkert H, Götz A, Braund P, McGinnis R, Tregouet DA, Mangino M, Cardiogenics Consortium. Repeated replication and a prospective meta-analysis of the association between chromosome 9p21.3 and coronary artery disease. Circulation 2008 Apr 1;117(13):1675-1684 [FREE Full text] [doi: 10.1161/CIRCULATIONAHA.107.730614] [Medline: 18362232]
- 29. McPherson R, Pertsemlidis A, Kavaslar N, Stewart A, Roberts R, Cox DR, et al. A common allele on chromosome 9 associated with coronary heart disease. Science 2007 Jun 8;316(5830):1488-1491 [FREE Full text] [doi: 10.1126/science.1142447] [Medline: 17478681]
- 30. Do R, Xie C, Zhang X, Männistö S, Harald K, Islam S, INTERHEART investigators. The effect of chromosome 9p21 variants on cardiovascular disease may be modified by dietary intake: evidence from a case/control and a prospective study. PLoS Med 2011 Oct;8(10):e1001106 [FREE Full text] [doi: 10.1371/journal.pmed.1001106] [Medline: 22022235]
- 31. Marteau TM, French DP, Griffin SJ, Prevost AT, Sutton S, Watkinson C, et al. Effects of communicating DNA-based disease risk estimates on risk-reducing behaviours. Cochrane Database Syst Rev 2010(10):CD007275. [doi: 10.1002/14651858.CD007275.pub2] [Medline: 20927756]
- 32. Bloss CS, Schork NJ, Topol EJ. Effect of direct-to-consumer genomewide profiling to assess disease risk. N Engl J Med 2011 Feb 10;364(6):524-534. [doi: 10.1056/NEJMoa1011893] [Medline: 21226570]
- 33. Prochaska JO, DiClemente CC. Stages and processes of self-change of smoking: toward an integrative model of change. J Consult Clin Psychol 1983 Jun;51(3):390-395. [Medline: <u>6863699</u>]
- 34. Mora S, Rifai N, Buring JE, Ridker PM. Fasting compared with nonfasting lipids and apolipoproteins for predicting incident cardiovascular events. Circulation 2008 Sep 2;118(10):993-1001 [FREE Full text] [doi: 10.1161/CIRCULATIONAHA.108.777334] [Medline: 18711012]
- 35. McGorrian C, Yusuf S, Islam S, Jung H, Rangarajan S, Avezum A, INTERHEART Investigators. Estimating modifiable coronary heart disease risk in multiple regions of the world: the INTERHEART Modifiable Risk Score. Eur Heart J 2011 Mar;32(5):581-589 [FREE Full text] [doi: 10.1093/eurheartj/ehq448] [Medline: 21177699]
- 36. PHRI. URL: https://rome.phri.ca/interheartriskscore [accessed 2013-08-13] [WebCite Cache ID 6Ipj1ETZr]
- 37. OSCAR. URL: http://myoscar.org/ [accessed 2013-08-13] [WebCite Cache ID 6Ipj3e0ES]
- 38. Fishbein M, Ajzen I. Belief, Attitude, Intention, and Behavior: An Introduction to Theory and Research. Reading, MA: Addison-Wesley Pub. Co; 1975.
- 39. Migneault JP, Dedier JJ, Wright JA, Heeren T, Campbell MK, Morisky DE, et al. A culturally adapted telecommunication system to improve physical activity, diet quality, and medication adherence among hypertensive African-Americans: a randomized controlled trial. Ann Behav Med 2012 Feb;43(1):62-73. [doi: 10.1007/s12160-011-9319-4] [Medline: 22246660]
- 40. Miller WR, Rollnick S, Conforti K. Motivational Interviewing, Second Edition: Preparing People for Change. NY: Guilford Publications, Inc; 2002.
- 41. Locke EA, Latham GP. Building a practically useful theory of goal setting and task motivation. A 35-year odyssey. Am Psychol 2002 Sep;57(9):705-717. [Medline: 12237980]
- 42. SAHARA. URL: http://www.saharaproject.ca/ [accessed 2013-08-13] [WebCite Cache ID 6IpjB36IS]



- 43. Eysenbach G, CONSORT-EHEALTH Group. CONSORT-EHEALTH: improving and standardizing evaluation reports of Web-based and mobile health interventions. J Med Internet Res 2011;13(4):e126 [FREE Full text] [doi: 10.2196/jmir.1923] [Medline: 22209829]
- 44. Swartz LH, Noell JW, Schroeder SW, Ary DV. A randomised control study of a fully automated internet based smoking cessation programme. Tob Control 2006 Feb;15(1):7-12 [FREE Full text] [doi: 10.1136/tc.2003.006189] [Medline: 16436397]
- 45. Wantland DJ, Portillo CJ, Holzemer WL, Slaughter R, McGhee EM. The effectiveness of Web-based vs. non-Web-based interventions: a meta-analysis of behavioral change outcomes. J Med Internet Res 2004 Nov 10;6(4):e40 [FREE Full text] [doi: 10.2196/jmir.6.4.e40] [Medline: 15631964]
- 46. Cunningham JA, Wild TC, Cordingley J, van Mierlo T, Humphreys K. A randomized controlled trial of an internet-based intervention for alcohol abusers. Addiction 2009 Dec;104(12):2023-2032 [FREE Full text] [doi: 10.1111/j.1360-0443.2009.02726.x] [Medline: 19922569]
- 47. McBride CM, Koehly LM, Sanderson SC, Kaphingst KA. The behavioral response to personalized genetic information: will genetic risk profiles motivate individuals and families to choose more healthful behaviors? Annu Rev Public Health 2010;31:89-103. [doi: 10.1146/annurev.publhealth.012809.103532] [Medline: 20070198]
- 48. Taylor SE, Collins RL, Skokan LA, Aspinwall LG. Maintaining positive illusions in the face of negative information: getting the facts without letting them get to you. J Soc Clin Psychol 1989 Jun;8(2):114-129. [doi: 10.1521/jscp.1989.8.2.114]
- 49. Weinstein ND. Unrealistic optimism about susceptibility to health problems: conclusions from a community-wide sample. J Behav Med 1987 Oct;10(5):481-500. [Medline: 3430590]
- 50. Lainscak M, Cleland JG, Lenzen MJ, Nabb S, Keber I, Follath F, et al. Recall of lifestyle advice in patients recently hospitalised with heart failure: a EuroHeart Failure Survey analysis. Eur J Heart Fail 2007 Nov;9(11):1095-1103. [doi: 10.1016/j.ejheart.2007.08.001] [Medline: 17888721]
- 51. Kravitz RL, Hays RD, Sherbourne CD, DiMatteo MR, Rogers WH, Ordway L, et al. Recall of recommendations and adherence to advice among patients with chronic medical conditions. Arch Intern Med 1993 Aug 23;153(16):1869-1878. [Medline: 8250648]
- 52. Sanderson SC, Humphries SE, Hubbart C, Hughes E, Jarvis MJ, Wardle J. Psychological and behavioural impact of genetic testing smokers for lung cancer risk: a phase II exploratory trial. J Health Psychol 2008 May;13(4):481-494. [doi: 10.1177/1359105308088519] [Medline: 18420756]
- 53. Vassy JL, O'Brien KE, Waxler JL, Park ER, Delahanty LM, Florez JC, et al. Impact of literacy and numeracy on motivation for behavior change after diabetes genetic risk testing. Med Decis Making 2012;32(4):606-615. [doi: 10.1177/0272989X11431608] [Medline: 22247420]
- 54. Prochaska JO, DiClemente CC, Norcross JC. In search of how people change. Applications to addictive behaviors. Am Psychol 1992 Sep;47(9):1102-1114. [Medline: 1329589]
- 55. DiClemente CC, Schlundt D, Gemmell L. Readiness and stages of change in addiction treatment. Am J Addict 2004;13(2):103-119. [doi: 10.1080/10550490490435777] [Medline: 15204662]
- 56. Chiu M, Austin PC, Manuel DG, Tu JV. Comparison of cardiovascular risk profiles among ethnic groups using population health surveys between 1996 and 2007. CMAJ 2010 May 18;182(8):E301-E310 [FREE Full text] [doi: 10.1503/cmaj.091676] [Medline: 20403888]

Abbreviations

BMI: body mass index

CABG: coronary artery bypass graft **CAD:** coronary artery disease **GRS:** genetic risk score

HWE: Hardy-Weinberg equilibrium **IHRS:** INTERHEART risk score

IQR: interquartile rangeMI: myocardial infarction MI

OSCAR: Open Source Clinical Applications and Resources

SAHARA: South Asian HeArt Risk Assessment

SMS: short message service

SNP: single nucleotide polymorphism

WHR: waist-to-hip ratio



Edited by G Eysenbach; submitted 16.03.13; peer-reviewed by CJ(Wu, L Quintana, G Ramesh Prasad; comments to author 11.06.13; revised version received 01.07.13; accepted 29.07.13; published 20.08.13

Please cite as.

Samaan Z, Schulze KM, Middleton C, Irvine J, Joseph P, Mente A, Shah BR, Pare G, Desai D, Anand SS, SAHARA Investigators South Asian Heart Risk Assessment (SAHARA): Randomized Controlled Trial Design and Pilot Study

JMIR Res Protoc 2013;2(2):e33

URL: http://www.researchprotocols.org/2013/2/e33/

doi: <u>10.2196/resprot.2621</u> PMID: <u>23965279</u>

©Zainab Samaan, Karleen M Schulze, Catherine Middleton, Jane Irvine, Phillip Joseph, Andrew Mente, Baiju R Shah, Guillaume Pare, Dipika Desai, Sonia S Anand, SAHARA Investigators. Originally published in JMIR Research Protocols (http://www.researchprotocols.org), 20.08.2013. This is an open-access article distributed under the terms of the Creative Commons Attribution License (http://creativecommons.org/licenses/by/2.0/), which permits unrestricted use, distribution, and reproduction in any medium, provided the original work, first published in JMIR Research Protocols, is properly cited. The complete bibliographic information, a link to the original publication on http://www.researchprotocols.org, as well as this copyright and license information must be included.

